NUTRITION/BREASTFEEDING EDUCATION TABLE OF CONTENTS

SECTION:	SUBJEC	STS:	EFFECTIVE DATE:
5.00	Overview	v of Nutrition Education	October 1, 1995
5.01	Primary Nutrition Education Contact		October 1, 2003
5.02	Seconda	ry Nutrition Education Contact	October 1, 1995
	5.02A	Techniques that Work	
	5.02B	Facilitated Group Discussion	
	5.02C	Visual Aids/Exhibit Boards	
	5.02D	Evaluation	
	5.02E	Techniques for Telephone Counseling	February 5, 2019
5.03	Participants at High Nutritional Risk/ Care Plan Development		July 1, 1994
	5.03A	has been removed	
5.04	Exit Counseling		October 1, 1995
5.05	Policy was replaced by policy 2.39 August 8, 2023		
5.06	Annual Nutrition Services Plan		July 1, 1995
	5.06A	Nutrition and Breastfeeding Services Plan	October 1, 2013
	5.06B	Local Agency Nutrition Education Providers	October 1, 2013
	5.06C	Nutrition and Breastfeeding Education for Participants	October 1, 2013
	5.06D	Breastfeeding Support Roles	October 1, 2013
	5.06E	Breastfeeding Month Activity Plan	October 1, 2013
	5.06F	Locally Developed Nutrition Education and Breastfeeding Support Materials	October 1, 2015
	5.06G	Guidelines for Developing the Annual Nutrition Services Plan	October 1, 2013
5.07	This policy has been removed		
5.08	Development or Procurement of Written Materials and July 1, 1992 Audiovisual Aids		July 1, 1992
	5.08A	Written Materials	
5.09	Breastfee 5.09A	eding Promotion and Support Staff Roles in Breastfeeding and Staff Support	July 1, 1995 October 1, 2009

SECTION: SUBJECTS:

EFFECTIVE DATE:

5.10	Breastfe	Breastfeeding Precautions and Contraindications October 1, 1999		
5.11	Provisio	Provision of Breast Pumps		
	5.11A 5.11B	Breast Pump Release of Liability Breast Pump Log		
	5.11C	Breast Pump Tracking Form		
	5.11D	Electric Breast Pump Loaner Agreement and Release of Liability (Eng/Spa)	October 1, 2007	
5.12	Provisio Pumps)	n of Breastfeeding Aids (Excluding Breast	October 1, 1999	
	5.12A 5.12B	Breastfeeding Aid Release of Liability Guidelines for Issuing Breastfeeding Aids		
5.13	Breastfe	Breastfeeding Peer Counseling Programs		
	5.13A	WIC Breastfeeding Peer Counselor Referral Form (Eng/Spa)		
	5.13B	Breastfeeding Peer Counselor Confidentiality Statement		
	5.13C	Breastfeeding Peer Counselor Contact Form		
5.14	This poli	This policy has been removed		
5.15	Staff Bre	Staff Breastfeeding Support Roles October 1, 2012		
	5.15A	Breastfeeding Support Roles		

MARYLAND DEPARTMENT OF HEALTH WIC PROGRAM POLICY AND PROCEDURE MANUAL

Policy and Procedure Number: 5.00 Effective Date: October 1, 1995 Revised Date: November 18, 2019

SECTION:	NUTRITION EDUCATION
SUBJECT:	Overview of Nutrition Education

A. Policy

Nutrition education¹ is a Program benefit to be made available to each adult participant and the parent, caregiver, or designee of an infant or child participant. The goal of nutrition education is to assist the WIC participant in following nutrition, physical activity, and other lifestyle practices associated with good health.

Nutrition education provided to participants shall be designed to improve health status and achieve positive changes in dietary and physical activity habits and emphasize the relationship between nutrition, physical activity, and health. The method used to deliver nutrition education shall consider the participant's category, age, nutritional need, personal and cultural preferences, language, and literacy level. Nutrition education shall be integrated into participant health care plans, the issuance of supplemental foods and other Program operations.

B. Procedure

1. The local agency shall ensure that:

- a. Participants are offered nutrition contacts at a quarterly rate during each certification period where:
 - i. The first (primary) contact is offered at the time of certification; and
 - ii. The subsequent contacts are offered within the certification period, usually in conjunction with benefits issuance, such as at class/individual pickup (CPU) appointments and mid-certification visits (MCVs) at which the participant shall be present (See Policy 2.10)

¹Nutrition education is defined as the provision of information about nutrition and physical activity to a participant, using methods, materials, and tools that enhance understanding of their relationship to good health and promote or reinforce desirable changes in behavior.

- b. Contacts are made available as individual or family counseling or as group education sessions.
- c. An explanation of the purpose and long-term benefits of nutrition education and encouragement to participate in nutrition education activities are provided to the participant or the participant's parent, caregiver, or designee.
- d. Each pregnant participant is provided with information verbally and in writing, about the benefits of and contraindications to breastfeeding.
- e. Information about the dangers of drug, alcohol, tobacco and other harmful substance abuse during pregnancy and lactation is provided to each pregnant, postpartum, or breastfeeding woman and to the parent, caregiver, or designee of each infant or child participant <u>and</u> a list of community agencies that provide substance abuse counseling and treatment is provided to each woman participant.
- f. Exit counseling information is provided to each woman participant who is to "graduate" from the WIC Program.
- g. A participant identified as at high nutritional risk (Nutrition Care) receives an appropriate plan of care, including the development of an individual care plan. (see Policy 5.03).
- h. An individual care plan is developed for a participant or caregiver who requests it.
- i. Nutrition education contacts are documented in each participant's WOW record.
- j. WIC foods or other Program benefits are not denied to a participant who fails to attend or participate in nutrition education activities, but refusals are documented in the participant's WOW record.
- k. Nutrition education is provided without cost to the participant.
- 2. The local agency shall prepare and submit to the State WIC Agency an annual Local Agency Nutrition Services Plan that describes how it intends to carry out nutrition education and breastfeeding activities.

References:

- 1. 7 CFR 246.11
- 2. COMAR 10.54.01.18
- 3. SFP 04-109
- 4. WIC Nutrition Services Standards, Standard 8
- 5. SFP 06-032, WIC Nutrition Education Guidance
- 6. USDA Guidance for Providing Quality WIC Nutrition Services during Extended Certification Periods 8/29/2011.
- 7. 7 CFR 246.11 (1-1-12 edition)(e)(3)

Revisions:

10/12 Changed Procedure 1. to reflect changes required for extended certification periods.

10/15 Removed "when deemed necessary by the Competent Professional Authority" in B.1.g. and referenced Policy 5.03. Adjusted policy reference wording.

6/17 In B. a. ii. Changed check issuance to benefits issuance, and check pick up (CPU) to Class/individual Pick Up (CPU).

11/19 Policy reference updated in B.1.a.ii. to 2.10.

MARYLAND DEPARTMENT OF HEALTH WIC PROGRAM POLICY AND PROCEDURE MANUAL

Policy and Procedure Number: 5.01 Effective Date: October 1, 2003 Revised Date: October 1, 2014

SECTION:	NUTRITION EDUCATION
SUBJECT:	Primary Nutrition Education Contact

A. Policy

The first (or primary) nutrition education contact shall be provided at the time of certification to each WIC participant or the parent, caregiver, or designee of an infant or child participant. The goal of the primary contact is to provide assistance to the participant or caregiver that promotes the practice of nutrition, physical activity, and other lifestyle behaviors associated with optimal health and well-being.

B. Procedure

1. The content of the primary nutrition education contact shall:

- a. Be based upon information collected about the participant during the nutrition assessment.
- b. Consider the participant's identified risk factors, needs, interests, and circumstances such as household situation, cultural and personal preferences, spoken language, and literacy level.
- c. Include anticipatory guidance appropriate for the participant's category, age, and developmental stage.
- d. Be presented verbally as simple, positive, practical, advice that builds upon the participant's own knowledge and skills.
- e. For a pregnant woman, include verbal and written information about the benefits of and contraindications to breastfeeding.
- f. For a breastfeeding infant or child, include discussion and documentation of the amount of breastfeeding.
- g. For a newly certified child who has not yet had a blood lead test to screen for lead poisoning, include information about the dangers of lead poisoning and the recommendation to discuss the issue with the

child's health care provider.

- h. Include referral(s) to health, social, and other community services, as appropriate.
- 2. The primary contact shall be documented in the participant's WOW record in the Nutrition Education screen. Referrals made shall be documented in the Client Referrals screen. Refer to WOW Help screen for the specific procedure.

References:

- 1. 7 CFR 246.11
- 2. SFP 01-032
- 3. SFP 04-109
- 4. WIC Nutrition Services Standards, Standards 8 and 9.

Revisions:

- 10/2013 Removed 1.3. Modules no longer in use
- 10/2014 In B. inserted new f. For a breastfeeding infant or child, include discussion and documentation of the amount of breastfeeding, and renumbered original f. as g., and original g. as h.

MARYLAND DEPARTMENT OF HEALTH WIC PROGRAM POLICY AND PROCEDURE MANUAL

Policy and Procedure Number: 5.02 Effective Date: October 1, 1995 Revised Date: August 20, 2020

SECTION:	NUTRITION EDUCATION	
SUBJECT:	Secondary Nutrition Education Contact	

A. Policy

A subsequent (or secondary) nutrition education contact(s) shall be offered to each WIC participant or the parent, caregiver, or designee of an infant or child participant at a time other than the certification appointment. The goal of secondary contact(s) is to assist the participant or caregiver in acquiring additional knowledge and skills about nutrition, physical activity, and other lifestyle practices associated with optimal health and well-being.

B. Procedure

The local agency shall:

- 1. Offer nutrition education in conjunction with class and individual benefit issuance.
- 2. Provide the secondary nutrition education contact as an individual or group session.
- 3. For a breastfeeding infant or child, update the amount of breastfeeding in the participant's record, even if the same as previous visit.
- 4. Document the secondary nutrition education contact in the participant's nutrition education screen in the management information system.
- 5. For participant's certified for a period in excess of six months, offer nutrition education during a mid-certification visit that emphasizes:
 - i. For infants, the nutritional and developmental needs of an infant between 6 and 12 months of age.
 - ii. For breastfeeding women or child participants certified for more than six months, knowledge and skills related to food selection, purchase, storage, and preparation, infant or child feeding, and/or the adoption of physical activity and other healthful lifestyle

practices, giving consideration to the language and personal and cultural preferences of the individual.

- 6. Provide and document a secondary contact for a participant who is issued WIC food benefits during a certification appointment for another family member. This contact may be provided in the format of a "family counseling" session.
- 7. Document refusal of a participant or a participant's parent, caregiver, or designee to attend or participate in nutrition education in the participant's management information system record.
- 8. At least annually, conduct an assessment of participant views concerning the effectiveness of secondary nutrition education.
- 2. Acceptable formats for delivering the secondary contact include:
 - i. individual counseling;
 - ii. facilitated group discussion or support groups;
 - iii. DVDs, exhibit or display boards, and printed materials such as newsletters, as long as authorized WIC staff providing the nutrition education, at a minimum, introduces or explains the topic and format, provides assistance when needed, and is present to answer questions during and following the session.
 - iv. online nutrition education may be offered to participants. It is at the local agency's discretion to not offer online nutrition education to high risk participants or if any family member is identified as high risk, pregnant women, or participants issued breast pumps who need one month follow up based on need for monitoring of condition or progress.
 - v. phone counseling can be completed by a staff member who provides secondary nutrition education as designated by the Local Agency Coordinator, if a family is unable to come to clinic or unable to complete online education. Documentation shall be recorded in the Nutrition Education screen.
- 3. Attachments 5.02 A, B, C, D, and E offer guidelines for design and delivery of secondary nutrition education contact(s).

Attachments:

- 5.02 A Techniques that Work
- 5.02 B Facilitated Group Discussion
- 5.02 C Visual Aids/Exhibit Boards
- 5.02 D Evaluation
- 5.02 E Techniques for Telephone Counseling

References:

- 1. 7 CFR 346.11
- 2. COMAR 10.54.01.18
- 3. SFP 04-109
- 4. WIC Nutrition Services Standards, Standard 8
- 5. SFP -6-032, WIC Nutrition Education Guidance

Revisions:

- 10/12 Added B.1.e. to require the provision of quality nutrition education during a midcertification visit for breastfeeding women and child participants certified for more than six months.
- 10/14 In B.1. Inserted a new c. For a breastfeeding infant or child, update the amount of breastfeeding in the participant's record, even if the same as previous visit. Renumbered previous c. through i. as d. through j. In B.2. replaced videotapes with DVDs. In Attachment 5.02C, replaced overhead transparencies with internet downloads and videotapes with DVDs.
- 10/15 In B.2. Removed lecture as an acceptable form of secondary contact. Adjusted punctuation.
- 01/17 In B. 1. a, changed checks to benefits. InB.1.g. Changed checks to food benefits.
- 06/17 Updated policy with eWIC terminology.
- 02/19 Added language related to online education and telephone counseling. 5.02E Techniques for Telephone Counseling added to policy.
- 08/20 Adjusted language to include offering online nutrition education to all participants with the option at the discretion of the local agency not to offer to pregnant women, high risk participants, or participants issued breast pumps who need one month follow up based on need for monitoring of condition or progress.

Techniques that Work!

...The purpose of any training session is to assist the participants in developing their own answers. (1)

You have a goal, to provide nutrition education to WIC participants that have been identified as at nutritional risk. You hope to convince them to change certain behaviors that could lead to short- or long-term health problems. However, as one nutritionist stated, participants may view nutrition education as a "hurdle" to overcome in order to get their WIC checks. This "gap" is a major cause of frustration for nutrition educators who feel that participants are simply not interested or motivated.

Are participants not motivated or interested? Some may not be, but most are interested. And, they are motivated. (1)

Much research has been conducted and theories generated on how to sell goods, services, and ideas to all types of consumers (marketing and advertising research), how to reach an audience with a message (communication theory), and how to effectively train adults (adult learning theory). By applying the findings of research, nutrition educators may be able to bridge the gap that exists between their goals and the goals of their audience.

Let's explore some of these theories to see how they can be applied to nutrition education in the WIC setting.



Who is your audience? Mostly women, but also, children, fathers, and other relatives. Our audience may be quite diverse, teens, grandmothers, "native" born, or recent arrivals from another country.

Ideally, we should segment our audience into homogeneous groups and tailor our activities to their specific needs. But, that is not always feasible. However, even a diverse WIC audience has one thing in common – **their children**. Perhaps the best approach if your agency has a diverse caseload, is to develop all of your programming around the children. You can use children as a central theme when you deliver activities to adults or you can offer activities directly to their children.

Involve participants before, during, and after your sessions.

Treat participants as a company does its customers. Market researchers go directly to customers (or potential ones) to find out what they want and need. Make participants the focus of nutrition education, not the topics. In the **planning phase**, find out what nutrition and health topics participants are interested in and how they want to learn the information. Survey them. Pay attention to what they say. Talk to your co-workers, as well. Finding out what interests your customers will help you design sessions that they will be receptive to. Let them know that the sessions were planned "by them."

As you carry out your nutrition education activities, involve participants. Start the session by finding out what they already know or how they feel about the topic. You can do this by asking an open-ended question. For example:

- Ask participants to share the names and ages of their children. This will give you an idea of the numbers of new and experienced mothers in the group.
- Ask participants why they think people don't like to eat vegetables. The responses may give you an idea of how they feel about eating vegetables.
- Ask participants to share the types of breakfast that they eat. This will give you an idea of who eats breakfast.
- Ask participants to name their favorite bean dish. This may give you an idea of who knows how to prepare dry beans.

Ask participants to share their ideas, experiences, and solutions. Breastfeeding moms are great resources for promoting breastfeeding to pregnant participants. Ask for volunteers to help when you are doing a food demonstration.

The third time you involve your participants is at the end of the session when you invite them to evaluate the effectiveness of the session.

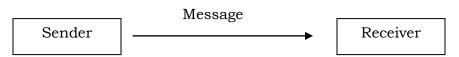
Participants want to feel important (1). Involving them throughout the process of planning, conducting, and evaluating nutrition education activities sends a strong message to them that you value them and appreciate their input. They are likely to respond in a positive way.

Train your sales force.

When participants are certified, are they informed about the nutrition education activities by staff? Are they told they will have to attend a "class" when they pick up their checks? Brainstorm with staff how to "sell" nutrition education activities. Get them excited about it. Give them a "bonus" for coming up with a unique approach to excite the participants they certify.

Communication Theory: What did you say?

There are many communication theories, but the common thread among them is:



As we know, there are many factors that interfere with the reception of the message by the receiver. We must recognize that receivers: (4)

- Pay attention to a message that meets a need or interest.
- Shape (or distort) the message according to their circumstances or point of view.
- Are more likely to accept messages when there is interaction with the sender or with other members of the audience.
- Will accept or reject the message intellectually, emotionally or behaviorally.

Adult Learning Theory: Adults want to solve their own problems, (thank you!)

According to Pike (1), the most effective training allows participants to discover and to participate. He also says that learning does not take place unless the participant uses the information you have imparted.

Adults have accumulated a lifetime of knowledge and experiences, including eating and child feeding practices. Their eating and feeding practices are shaped by culture, taste, resources (time, money, and skills), beliefs, status, and the influential people in their lives. While health concerns may be a factor in food practices, taste, convenience, status, and emotions likely play a greater role. Young age and generational poverty may shape an attitude of "live for today," not tomorrow, so messages about the future, such as saving money or preventing chronic disease may not be heard. They may, however, listen to messages that offer immediate results (5).

Adults want "hands on" experiences. They want to solve their own problems on their own terms. You can give them a list of ideas, but they need to come up with their own. If you tell them something, they may accept it. But, if **they** say it, they believe it. (1) Pike says to consider adult learning as a "do-it-yourself project" where insights, discoveries, and decisions are theirs, not yours. The best role for the educator is not to be a lecturer, but to be "a facilitator of insight, change, and growth who teaches that the answers come from within." (1) Be "patient, understanding, and positive" even when participants are uncooperative.

Social Cognitive Theory, established by Albert Bandura states that "there is a dynamic, reciprocal relationship among the individual, her environment, and behavior." (4) A change in one of the three will affect the other two. In order for behavior to change, the individual must believe that she can overcome any

environmental obstacles to the change. These obstacles may be internal (I can't do this) or external ("X" prevents me from making this change).

The individual must develop a sense of **self-efficacy**, a belief that she can overcome her perceived or real obstacles, in order to change. Of course, the individual must first decide that the behavior change is desirable (her perception of a "health value"). The level of self-efficacy the individual has will influence the degree of effort expended or the desire to "hang in there" if it becomes difficult to "stick with" the new behavior. A high level of self-efficacy will enable the individual to continue with the new behavior while a low level will likely lead to abandonment of the behavior. A participant who does not believe in her ability to breastfeed may be at risk of giving it up if she perceives problems, especially if family members are openly or covertly unsupportive. The participant's perception of internal (herself) versus external control (other persons or circumstances) over her behavior has relevance for approaches to build self-efficacy. She may be more likely to change a behavior she has control over. If she perceives that outside influences exert more control, she may not make a behavior change. For example, she may want to breastfeed, but must return to work and thinks that the two are incompatible.

A third aspect of Bandura's theory is the perception of expected outcome. A participant who perceives a high level of benefit is more likely to change a behavior than one who perceives a low level of benefit. If she does not like vegetables and does not see a tangible reason to eat them other than for "health" reasons, she will not change her habits. She may rationalize, "Sure they are good for me, but I smoke. That cancels out the health benefit."

How can nutrition educators help participants achieve a high degree of self-efficacy?

- Impart more than knowledge. Knowledge, as we know, does not lead to behavior.
 Offer opportunities for participants to develop skills. Enable them to **believe** that they can breastfeed.
- Give them tools to cope with threats to the new behavior. For a weight loss group, let them role play how to eat at a party or how to respond to unsupportive family or friends.
- Enable participants to solve their problems. Let them figure out how to get an extra serving of vegetables at lunch time when they are at work.
- Offer positive feedback, especially when they have made small changes. Help them obtain positive feedback from others.
- Encourage participants to make changes in small "bites." They can have a series of small successes to boost their belief in their ability.

Ithinklcan, Ithinklcan, Ithinklcan, Ithinklcan, Iknowlcan, Iknowlcan, Iknowlcan, Iknowlcan, Iknowlcan, Whoo, Whooooo.

"Structure (the learning experience) to apply content to life." (1)

Adults are busy people who are pressed for time. They want practical information time savers, quick tips, and simple facts. Present more "need-to-know" and less "niceto-know" information. Focus on food, not nutrients. Let participants walk out of your session with information that they can use.

Offer recipes that are simple to prepare, inexpensive, require few ingredients and do not require special appliances or equipment. Demonstrate how easy the recipe is to prepare. And, be sure to use props like real foods and their containers, food models, utensils, etc.

We remember: (1)

10% of what we read.
20% of what we hear.
30% of what we see.
50% of what we see and hear.
70% of what we say.
90% of what we say as we do it.

Limit the amount of information provided in the session.

Limit the topic to one small one. Trying to cover a broad topic such as "Weight Management," Infant Feeding," or "Dietary Guidelines for Americans" is too much for one session. Break up a large topic into very small segments and cover only one of them. For example, talk about how to reduce fat when eating out or when cooking foods, but not both at the same session.

The average adult cannot retain more than about 3 new pieces of information over a 20 minute period. Plan to discuss no more than 3 key concepts with 1 or 2 supporting or explanatory facts. The 3 concepts should flow in a logical sequence. For example, you want to discuss infant feeding. Select 3 key concepts, such as:

- Learn your baby's cues for hunger and fullness.
- Hold your baby when you feed her.
- Keep your baby on breast milk or formula for the entire first year.

Add 1 or 2 supporting statements to each of these 3 concepts:

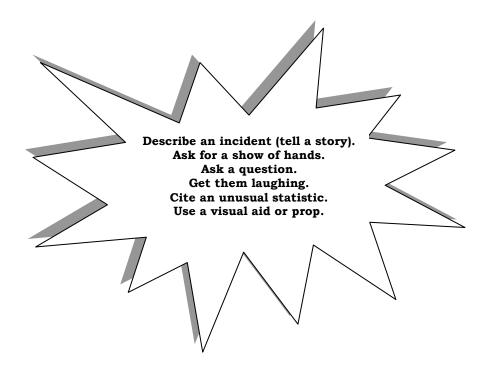
• Learn your baby's cues for hunger and fullness.	Key Concept	
- Your baby will when she is hungry.	Supporting Statement	
- Your baby will when she is full.	Supporting Statement	
• Hold your baby when you feed her.	Key Concept	
- Burp your baby once or twice during the feeding.	Supporting Statement	
• Keep your baby on breast milk or formula for the entire first year.	Key Concept	
- Breast milk or formula has what your baby needs to grow. Supporting Statement		
- Nothing else should be added to baby's bottle.	Supporting Statement	

Now, decide what you will use to **illustrate and reinforce** these concepts and supporting statements. That is, what props and other visual aids will you use? What open-ended questions will you ask the group? How can group members help reinforce the concepts?

Most adults remember information given at the beginning and at the end of a session. They may not remember what comes in the middle. So, deliver the most important message at the beginning of the session. Reinforce it at the end. Use the middle to illustrate and clarify the message and teach participants skills that they can use to apply the message.

Advertising Research: If you don't grab them in 6 seconds, you've lost them. (1)

You have a short time with participants. You must make an impression quickly in order to gain their attention. Some ways to do this are:



- Tell participants a funny story about your own kids (or nieces or nephews).
- Ask, "Why do kids stop drinking milk?" or, "Why do kids stop eating vegetables?"
- Use a Halloween mask of a beautiful woman to illustrate that women take care of the outside but neglect the inside. Then, ask for a show of hands for how many agree with that statement?
- Show an unusual vegetable and ask if anyone knows what it is.

Try to use opening statements and icebreaker exercises that relate to the topic to help get the audience focused and ready for the next part of the discussion. Once you get

their attention, you must keep them interested as the content of the topic is presented. Try the techniques used by training experts.

Use a variety of teaching methods (even in the same session).

Different methods reach different participants. Some learners enjoy the traditional lecture format, while others prefer walking through exhibits. It is best to vary your approaches. Use demonstrations, games, puppet shows, exercise sessions, and support groups. Don't be afraid to try something new. You may be pleasantly surprised by what you discover. Don't let fear of failure stop you from experimenting with a new idea or approach to nutrition education. If the idea does not work, consider it a learning experience. Doing things the "same old way" makes us stale and leads to burnout. Trying new things makes us feel creative and energized.

Be creative. Maintain eye contact. Don't tell participants everything. Feed them a little information. Then, let them talk and react. Be flexible. Parents are motivated by their children. You can't motivate people but you can If you feel they are not interested in what you are saying, think create a motivating of a way to relate the topic to their children. Ask the group how environment. (1) they approach the topic as it relates to their children. You send a message that their concerns and experiences are important. Give positive feedback to their comments and ideas. Relate information you provide to a motivator – the WIC checks. Show them creative ways to use their WIC foods. Use food demonstrations or have foods in partial stages of preparation. Take a high-fat fast food apart to talk about each component. Have the group "rebuild" a healthier alternative. Instead of telling the group, "Let's plan a menu," say, "Let's plan a special birthday or anniversary dinner." Or, "You're planning a picnic. What can go into the basket?"

Give participants a choice. Give them 3 topics that the group can talk about and let them pick one. Or, add an element of surprise. Fill 2 grocery bags, each with different food items. Tell them that one grocery bag contains "must haves" for quick meals and the other is a mystery "grab bag." Let the group choose which bag of items you will use for the session.

Use lots of props. Check out the "dollar store" for items that you can use in your presentations. Try an unconventional prop. Hand out "blue ribbons" and paper corsages.

Use a positive approach.

Open the session with enthusiasm. If you aren't enthusiastic, don't expect your participants to get excited, either. Barbara Mayfield says she always wears a smile on her face, even when she doesn't feel like smiling. People smile back and pretty soon, she does feel like smiling!

Make the room as pleasant and comfortable as you can. Have fun and enjoy yourself.

Present information in a positive way. Emphasize what participants **can** eat, not what they shouldn't. Refrain from using "instead of these, eat..." lists.

For fast foods, show a list of healthier food choices. "When you eat out, choose these foods most of the time...."

For snack foods, show a list of healthy snacks. "When you want a snack, choose these most of the time...."

Have fun. Get the participants laughing. Humor can help participants relax so they will be in a good mood to learn. (1)

Move beyond the basic health messages.

Most adults know basic health messages – they know that vegetables are "good for you." They tire of hearing this message, even if they do not eat the recommended numbers of servings. Help move participants beyond the basic message by teaching them a specific skill. Demonstrate how to make a simple main dish salad or soup containing seasonal vegetables. Show them how to make a fruit and yogurt parfait.

Present concepts clearly and simply.

Keep the message simple, present it clearly, but do not be condescending. Use "easy" words and explain technical terms (like hemoglobin) if they are necessary to use. Avoid jargon. Give examples. Do not use scare tactics.

Have a strong ending.

Think of a strong ending. Recite a poem. Read a verse from a *Mother's Day* or *Thank You* card. Play a song. Recap the main point(s) of the session. Ask participants what they think the most important points are, or how they think them might use the tips and ideas that have been shared. Ask them to share with each other. Ask them what they might tell a friend.

Three final notes.

Lesson Plans

"It is difficult to plan so far in advance."

A lesson plan is a road map to keep you on course so that you reach your destination. It is a structured way to keep you mindful of the tasks that must be completed so that you can organize your time. It can also help you plan for purchases of supporting materials or supplies that you will need during the year.

Without a lesson plan, you may find yourself in a state of panic the day of the session because you are not ready. And, participants will be able to sense the lack of preparation.(1) For consistency, it is important to write down the key messages and supporting statements, especially when other staff provides the nutrition education, to ensure that the basic information is addressed.

♥ Nutrition Education for Children (6)

By ages 3 and 4, children become more aware of food and begin to acquire habits that may be lifelong. You can provide experiences that parents can use at home to help their children develop physically, mentally, and emotionally. Offer activities that allow children to explore and experiment. Some activities include:

- Reading books or telling stories about food.
- Letting children explore unfamiliar foods and learn their smell, taste, feel, and sound.
- Letting children engage in "pretend" play where they play store or prepare a meal.
- Playing music and letting children dance or be active.
- Pretending to be animals or a growing plant.
- ♥ Having a puppet show or a game.

Each local agency should have a copy of the **Kids Club**, **Food & Me**, and **Tickle Your Appetite** curricula. These excellent resources contain lesson plans, activities, songs, games, take-home sheets, and recipes.

Seeking Help

Providing nutrition education is a big job. Who can help you? Can you train paraprofessionals? Can you get help from "outside" sources, such as Health Department staff with expertise in dental health, lead risk reduction, or substance abuse counseling? Can you work with the local Family and Consumer Science Extension Educator to offer some sessions? Are there any retired, qualified staff who might be willing to be trained and volunteer some time?

Use your participants. They can share their experiences with other "novice" participants. Moms who have breastfed their infants can influence other mothers to breastfeed their infants. These moms have overcome obstacles to breastfeeding and can send the message, "if I can do it, so can you!"

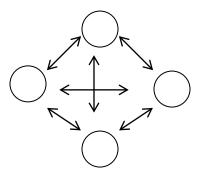
References

- 1. Creative Training Techniques Handbook, Robert W. Pike, CSP, Lakewood Books, 1994.
- 2. Ten Keys to Success: What Works with Hard-to-Reach Audiences, Ellen Schuster, PhD, Oregon State University Extension Family & Community Development.
- 3. Facilitative/Experiential Teaching Ideas, Ellen Schuster, PhD, Oregon State University Extension Family & Community Development.
- 4. Nutrition Education Ideas Resource Manual, The Pennsylvania State University, October 2000.
- 5. The Learn Together Approach, Facilitated Discussion Train-the-Trainer Guide, Michigan Department of Community Health WIC Division, October 2001
- 6. United States Department of Agriculture. The Idea Book: Sharing Nutrition Education Experiences, 1981.

Faciliated Group Discussion

Listen, Share, Support. (1)

Facilitated discussion is a nutrition education technique that can be used for individual counseling or group discussion. The WIC staff person serves as a facilitator who moderates the discussion. When used for groups, chairs are arranged in a circle so that participants can see one another, and everyone is "equal." Communication occurs in all directions:



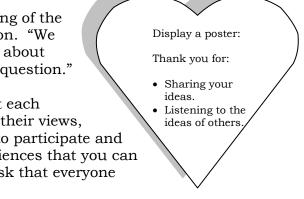
Learning is active, not passive. WIC participants share their experiences and ideas with the rest of the group. They learn from one another as well as from the facilitator. And, they are more likely to learn since they are actively involved in the discussion, discovering new information and solving problems.

Each group session is unique in content and style, as it is shaped by the circumstances, interests, and experiences of the participants.

The facilitator gets the group going by explaining what the session will be about, that it will flow according to the interests of the group. "We surveyed participants to find out the kinds of information they were interested in. The topic today was number one on the survey."

Ground rules are set as needed, at the beginning of the session. Set the time and agenda for the session. "We are going to spend the next 15 minutes talking about how to have a healthy baby. I will start with a question."

The facilitator may remind the group to respect each member's views, even if they do not agree with their views, that all members of the group should feel free to participate and share ideas. "Each of you has ideas and experiences that you can share with other members of the group. I do ask that everyone listen and respect one another's ideas."



Icebreakers are used to get each member of the group to say something, to encourage them to participate. Examples of icebreakers include asking each participant to tell something about themselves, such as their favorite baby name, favorite color, fruit, or TV show. If you are worried about the time involved in an icebreaker activity, at the very least ask participants to turn to the person sitting on either side and say "Hello" or "Good Morning/Afternoon." This can relax everyone in the room!

Ask the first question. Make it simple and non-threatening. Expect silence, at first. Give everyone a moment to think about a response. Find someone who appears to be comfortable in answering. You might try the question another way.

"What advice would you give your best friend (or daughter) to have a healthy baby?" Or, "How does the food you eat affect the health of your baby?"

Sometimes, giving the first person to respond a small reward, such as a magnet, can be an incentive for others to contribute ideas.

Open-ended questions are the best questions to use throughout the discussion.

Asking closed-ended questions where a "yes" or "no" is the only response, should be limited. They can be appropriate. "Do you think it is important to eat healthy during pregnancy?" Ask for a show of hands. Then, follow it up with "What does it mean to "eat healthy?" to continue the discussion.

The facilitator guides the discussion, keeping the session focused, encouraging all members to participate, clarifying and asking for more detail on comments or ideas offered, gently correcting misinformation if stated by a group member, and bringing the session to a close. The facilitator must not allow members to interrupt another member who is speaking and must discourage "side" conversations. Display a poster with key words that "outline" the discussion to keep things on track.

The facilitator must use active listening, acting like a talk show host! "That is a good point that you made about not having enough time to cook a meal. Let's explore some ideas for eating on the run. Do you think you can eat healthy at a fast food restaurant?"

The facilitator must learn to deal with disagreement in the group and members who monopolize. "You have much to share on this topic, but we have some other issues we need to discuss. Could we talk for a few minutes after this session is over?" Or, "We respect how you feel about this issue, but not everyone agrees with your opinion. Let's move on with the discussion. I would be happy to talk with you after this session is over."

Make sure that the comments of group members can be heard by all. You may need to repeat the comment to the group. Respond positively to the information group members offer. "That's a good way to remember to take your prenatal vitamin." "What are some other ways to help you remember? Pay attention to all members, watching for signs that they want to say something, or that they have lost interest (to draw them back into the group).

Close the session by thanking the group for sharing their ideas and experiences. Offer sources of additional information, such as pamphlets, fact sheets, and referral information.

Attached to this section is an example of a lesson plan for facilitated discussion developed by the Michigan WIC Program.

References

- 1. Listen, Share, Support, Facilitator's Guide for Nutrition Education, New Mexico WIC Program.
- 2. Facilitative/Experiential Teaching Ideas, Ellen Schuster, PhD, Oregon State University Extension Family & Community Development.

Visual Aids/Exhibit Boards

What I hear, I forget. What I see, I remember. What I do, I understand. - Confucius, 451 B.C.

Visual aids should enhance your presentation/group discussion. When used as an interactive exhibit, it may provide the bulk of your presentation with someone present to explain what the exhibit is all about and how to navigate it.

Visual aids can keep participants tied to an oral presentation and prevent their minds from wandering. (2) They can reinforce key concepts and prevent misunderstanding. Used with a group discussion, they can help keep the group on track. Like a road map, they help us reach a destination. (2)

Visual aids can be:

- **Projected**, such as internet downloads, Power Point presentations, or DVDs; or
- **Non-projected**, such as posters; flannel, exhibit, or bulletin boards; chalk or magnetic boards; charts; flip charts; models; and objects.

Be sure that participants can see and read visual aids such as internet downloads, DVDs, posters, or flip charts. Test them by sitting in the back of the room before your presentation.

Tips for developing visual aids (1, 2)

- Start with an attention-getter, perhaps a catchy title, especially for an exhibit board that you want to draw the participant to.
- Use bold, bright colors.
- Keep it as simple as possible, avoiding too many words and illustrations.
- Use 1 simple font, in a size that people can read. For an exhibit board, walk to the room entrance and see if you can read the title and subtitles.
- Use upper and lower case letters.
- Use illustrations to clarify the printed message. Participants may prefer photographs of foods that are affordable, "served in dishes they might use at home." (2) Photographs of people in action, such as children eating a snack, can suggest "doable" behaviors, especially if the subjects are people the participants can identify with culturally and ethnically. Photographs should also be

uncluttered. If photographs are not available, clearly drawn illustrations should be used. Use contemporary photographs and illustrations.

- Statements should read from left to right.
- Present the information in a logical order, using an active voice. For an exhibit board, organize the statements so that they tell a story.
- Use bullets to set off key words or phrases and numbers for steps to be performed in a sequence.
- Consider using peer language. Peer language may "increase personal identification, improve readability, and optimize the tone of communication." (2) Less skilled readers react more positively to peer statements.
- For a self-paced exhibit board, include one or two activities.
- Let someone else check over a draft of your visual to check for errors in spelling and grammar.
- Don't overdo. A rule of thumb is 1 visual for every 2 to 4 minutes of presentation.
- Display only one key point at a time as you make your presentation. Cover up the other information until you are ready to talk about it.

A checklist for evaluating your visual aids is found on page 3.

Tips for using a flip chart. (2)

- Prepare at least some of the charts in advance. Tape or "Velcro" strips of paper over statements that can be removed as each point is made during the session.
- Use a variety of colors, preferably something other than the standard red, blue, or black. Check out an art or office supply store for red-violet or blue-green.
- Write on only the top third of the flip chart to ensure that the text can be seen by everyone in the room.
- Add some simple illustrations.
- Use graph type paper if you want to write during the session, to keep your writing level.
- As you present, point to the information on the flip chart. Don't assume everyone sees the information. Then, step to the side of the flip chart.

Recommendations for using color (3)

- Black and blue: Should be the primary print color since they provide contrast.
- White: The best background color.
- Red and green: Good accent colors, but should not be used for words.
- Yellow: An accent color only. It is hard on the eyes in large doses.
- Brown: Has a negative connotation related to dirt. Avoid using.

Remember that color preferences do go in and out of fashion.

Checklist for Visual Aids (2)			
~	My visual aids:		
	Are clear and simple.		
	Are readable, even in the back of the room.		
	Convey a single idea.		
	Correspond to my presentation.		
	Are interesting and attractive.		

References

- 1. Creative Training Techniques Handbook, Robert W. Pike, CSP, Lakewood Books, 1994.
- 2. Nitzke, Susan, et al. Writing for Reading. Guide for Developing Print Materials in Nutrition for Low Literacy Adults, University of Wisconsin Extension, 1986.
- 3. Nutrition Education Ideas Resource Manual, The Pennsylvania State University, October 2000.

Evaluation

So, how did it go?

Evaluation is the process of measuring the effectiveness and appropriateness of an activity or intervention.(1) Evaluating nutrition education activities helps you to make changes or improvements when needed and can provide satisfaction that your activity has had a positive impact. Evaluation is also important for program accountability.

There are two types of evaluations, process and outcome.

- A **process evaluation** measures how well the activity was conducted.
- An **outcome evaluation** measures the extent to which the anticipated outcome was achieved.

You can evaluate changes in knowledge, attitude, beliefs, and behaviors.

Evaluation starts with a written objective.

Ask yourself, what it is that you would like for the participant to know, do, or feel as a result of your nutrition education activity? Write down what you hope to accomplish in the form of an objective. To write an objective:

- 1. Identify the audience, such as *WIC participants*.
- 2. Specify what you *want them to do*, such as, *state one way to prepare a green vegetable.*
- 3. Use an action verb, something specific, like *list, name, select*, etc.
- 4. Include a measurement criterion, such as, 80 percent of a 10 percent sample of participants will list 3 vegetables that are high in vitamin A.

Write only one or two objectives for each activity.

Types of Evaluation Methods

Traditional Methods:

- 1. Paper and pencil test. This format is the most familiar one and is usually used to measure change in knowledge. Tests may use singly or in combination, true-false, multiple choice, and fill-in-the blank questions.
- 2. Surveys. Surveys may contain open-ended questions or a Likert scale format (shown below). Surveys may measure change in attitude or may be used for process evaluation, to evaluate how well the program is performing.

Examples of Likert-scale questions:

How likely are you to eat 2 servings of fruit every day?			
1	3	5	
Very likely	Somewhat likely	Not likely	
Or,			
How much did you learn today?			
©		8	
A lot	A little	Nothing	

Tests and surveys, especially those without "open" responses, are quick to score and summarize. The disadvantage is that they give one the feeling of being in "school," which adult learners do not like. Participants who cannot read well may not answer the test questions correctly. You will not know if they did not understand the information or the test question. Furthermore, unless a pretest is administered, you never know if the participant knew the information prior to your session.

Some tips for writing test questions (2):

- 1. Write simple, clear instructions for completing the test.
- 2. Write the test questions very simply.
- 3. Write positive test questions instead of negative ones (which of these is rather than which of these is not....)
- 4. For multiple choice questions, limit the number of choices to 3. Make the choices simple words or phrases. Avoid choices of "all of the above" or "none of the above."
- 5. Pretest your test questions to make sure they are clear.

Non-Traditional Methods:

1. Use a ruler to "measure" intent to change a behavior.



Show participants a ruler. Ask them to indicate their intent to make a behavior change (such as adding an extra daily serving of a fruit or vegetable or adding a specific physical activity to their day) by writing a number (1, 6, or 12) on a piece of paper.

Tell them to write 1 if they plan no changes, 6 if they will think about making a change, and 12 if they plan to make a change.

2. Use a piece of paper divided in two, to gauge self-efficacy, before and after the session.

Ask participants to write down the number 1, 2, or 3, to signify how easy it would be to perform a specific activity, such as eating one more serving of a fruit or vegetable or adding 10 minutes of physical activity to their day. The number 1 means not easy at all, 2 means somewhat easy, and 3 means very easy. They fill in the left side before the session, and the right side, after the session.

I can eat one more serving of a fruit	I can eat one more serving of a fruit
or vegetable every day:	or vegetable every day:

3. Use a "Post-It" note to indicate one new idea learned.

Distribute a "Post-It" to each participant. Ask them to write down one new idea learned from the session. Permit them to write "none" or to offer an idea for a future session.

4. Use a show of hands to indicate change in knowledge or intent to change a behavior.

Keep a record of participants' responses when you use an alternative method such as a show of hands. This will allow you to summarize the responses later on. A sample form is shown below.

Class/Topic: Incredible, Edible Beans!			
Objective: Participants will state their intention to prepare WIC beans.			
Evaluation Method: Show of Hands			
Class #	Number in Class	Number indicating intention to prepare a bean recipe.	

References

- 1. United States Department of Agriculture. The Idea Book: Sharing Nutrition Education Experiences, 1981.
- 2. How to Write Training Materials, Linda Stoneall, Jossey-Bass-Peiffer, 1991.

$\mathbf{T}_{echniques}$ for Telephone Counseling

Providing nutrition education by telephone can be an important method to continue food benefits and improve retention in WIC programs. When a participant is unable to get to the WIC clinic to complete secondary nutrition education or is unable to complete online nutrition education, telephone counseling can be the answer. In other cases, the only way for a CPA to provide high risk nutrition education is to contact the participant by phone. In such situations, participants shall receive nutrition education equal in quality to what they would receive in the WIC clinic and receive their food benefits in a timely manner.

Following are guidelines for providing comprehensive nutrition education by telephone.

Be Prepared: Review the participant's record thoroughly before making the call.

Connect with Body Language: Let your participant hear your smile and feel your body language and interest.

Be Participant Focused: Ask if this is a good time for the participant to talk.

If the participant says no, don't be offended. Offer the participant options for different times for you to call back.

If the participant says yes, involve the participant in the conversation.

- 1. If the participant has not completed online nutrition education:
 - a. Ask if the participant has had difficulty using online nutrition education.
 - b. If so, ask what is causing the difficulty.
 - c. Ask if the participant would like you to walk them through the steps to access online nutrition education.
 - d. If the participant agrees, follow up with assistance as needed.
- 2. If the participant has not kept an appointment, does not want assistance with online nutrition education, or otherwise needs secondary nutrition education, or is receiving high risk counseling from a CPA:
 - a. Follow up on any prior goal the participant set.
 - b. Offer to discuss any information or questions remaining from prior education.
 - c. Invite the participant to share health or food concerns related to her risks.
 - d. Ask the participant to share her ideas for moving forward.
 - e. If needed, ask if you can share information and/or suggestions for a small next step.
 - f. Ask the participant which of the options she thinks will work for her.

- g. Help the participant make the step. The step should be specific, measurable, attainable, realistic, and timely.
- h. Record any goal the participant sets.
- i. Record the education topic in the participant's Nutrition Education screen.
- j. If this is a high risk contact, complete a Care Plan in NoteMaster.

Plan for the next appointment:

- 1. Verify the participant's address.
- 2. Remind the participant of the next appointment date and time, or
- 3. Set the next appointment.

Wrap up the call:

- 1. Summarize the discussion.
- 2. Ask if the participant has any other questions or concerns.
- 3. Thank the participant for her time.

MARYLAND DEPARTMENT OF HEALTH WIC PROGRAM POLICY AND PROCEDURE MANUAL

Policy and Procedure Number: 5.03 Effective Date: July 1, 1994 Revised Date: May 20, 2020

SECTION: NUTRITION EDUCATION SUBJECT: Participants at High Nutritional Risk/Care Plan Development

A. Policy

A Care Plan shall be developed by a Competent Professional Authority (CPA) and documented in the WOW record for a participant who is identified as at high nutritional risk. A Care Plan shall also be developed by a CPA for a participant who requests one.

Initial contact¹ between the CPA and the participant shall be as follows: Best Practice: speak with the participant and develop the care plan at the time of certification, or, if delayed, within ten business days by appointment, phone, or letter. At the latest, the initial contact and Care Plan shall be completed within one calendar month.

A participant with one or more of the criteria identified as high risk in Attachment 2.31A Nutrition Risk Criteria: Guidelines for Interpretation shall be considered at high nutritional risk. Local agencies may expand the high-risk designation to other at-risk cohorts such as obese or overweight children or pregnant adolescents.

High risk services shall be performed by a qualified Competent Professional Authority, preferably a licensed dietitian/nutritionist.

B. Procedure

1. The local agency shall:

- a. Designate qualified staff to perform high risk services and grant them access to the Care Plan screens and High-Risk Report in WOW.
- b. Develop a written procedure to ensure that participants identified as "at high nutritional risk" receive a Care Plan within a time frame consistent with section A above. Counseling should be consistent with guidance provided by the following resources:
 - i. Attachment 2.31A Nutritional Risk Criteria: Guidelines for Interpretation

 ¹ Initial Contact: Actual contact in clinic/actual or attempted contact by phone or letter by CPA after risk is assigned. Contact shall occur at every Cert/Recert and MCV, upon risk assessment.

 Policy and Procedure 5.03
 Page 1 of 3

ii. The Nutrition Care Manual and the Pediatric Nutrition Care Manual (Academy of Nutrition and Dietetics) https://www.nutritioncaremanual.org

- c. Establish a process for routinely monitoring the status of high-risk participants, such as using the High Risk Report available in WOW.
- 2. Counseling performed by the WIC CPA, including the initial Care Plan, follow up, contacts, and refusals shall be documented by the CPA in the participant's Care Plan, and on the Nutrition Education screen as "Nutrition Care Counseling."
- 3. The Care Plan shall document in the participant's WOW record, at minimum, the following information:
 - At least one attempt by the CPA to contact the participant by telephone, mail, or email if unable to provide the high-risk service at the time of certification;
 - b. A participant or caregiver's refusal to the CPA of high-risk services, if refused; and
 - c. A written statement by the CPA in the Care Plan section of NoteMaster describing the manner in which high risk status is resolved².
 - d. Rationale to allow children ages two through four with a well-maintained high-risk condition to be designated as low risk and allowed to complete secondary nutrition education through online nutrition education. The child's risk status shall be reassessed at the next mid-certification or recertification visit.
- 4. The WOW Client Referrals screen may be used to refer participants to WIC staff designated to perform high risk services. For manual certifications only, the referral section of Attachment 2.02A, shall be used.
- 5. The WIC CPA shall review the record of the participant to determine the type and frequency of counseling that is required. The service may include one of the following:
 - A Nutrition Care (NC) appointment for individual counseling.
 - Nutrition Care counseling by telephone.
 - Further probing that establishes that the participant is currently receiving appropriate Nutrition Care from another provider.
 - Referral to a qualified provider outside of the local agency if the participant will not be charged a fee for the service.

² **Risk Resolved**: Risk is no longer a risk because the condition is no longer present.

References:

- 1. CFR 246.11
- 2. WIC Nutrition Services Standards

Revisions:

10/10 Added Best Practice time frame for care plan development.

Changed instructions for documenting care plans. Added new high-risk criteria to policy as follows: Women: History of gestational diabetes; History of preeclampsia; Hypertension/prehypertension; Post bariatric surgery; and Vegan or fasting diet, Children: Hypertension/prehypertension. Added new risks to Attachment 5.03A.

10/11 B.2. Changed "High Risk" Counseling to "Nutrition Care" Counseling.

10/15 Extended Best Practice time frame to ten days. Set one month limit for Care Plan completion. Defined initial contact. Corrected definition of Prematurity.

Corrected definition of Prematurity.

Added three counseling resources.

In Procedures 2 and 3: clarified duties to be performed by the CPA Added the definition of "risk resolved".

Converted the original Att 5.03A to Att 2.02A, to be used only for manual certifications.

In B. 5., deleted Group Counseling for High Risk conditions. Changed "appropriate care" to appropriate "Nutrition Care".

Removed WOW help references. Formatting changes.

- 10/16 Changed the high risk blood lead level to 5 micrograms/dl for both women and children. Added Breastfeeding Complications or Potential Complications to pregnant woman high risk list and Breastfeeding Mother of Infant at Nutritional Risk to both pregnant woman and breastfeeding woman high risk lists. Removed Inadequate Growth risk from both infants and children.
- 11/17 Updated 2.31A Nutritional Risk Criteria.
- 02/19 Added B.3.d. Rationale to allow children ages two through four with a well maintained high risk condition to be designated as low risk for the time frame to complete secondary nutrition education through online nutrition education. Removed resource Maryland WIC Nutrition Care Counseling Guidelines from B.1.b.
- 05/20 Removed section listing specific criteria for participants at high nutritional risk. Added reference to Attachment 2.31A Nutrition Risk Criteria: Guidelines for Interpretation for guidance related to participants considered at high nutritional risk.

Policy and Procedure 5.03A has been removed.

MARYLAND DEPARTMENT OF HEALTH WIC PROGRAM POLICY AND PROCEDURE MANUAL

Policy and Procedure Number: 5.04			
Effective Date:	October 1, 1995		
Revised Date:	October 1, 2015		

SECTION: NUTRITION EDUCATION

SUBJECT: Exit Counseling

A. Policy

Postpartum women participants shall receive information referred to as "exit counseling." The purpose of this information is to reinforce five important messages designed to improve the health of women and their families:

- Make healthy food choices and be physically active;
- Consume adequate folic acid;
- Consider breastfeeding as the preferred method of infant feeding;
- Follow the recommended schedule for immunizations for herself and her children; and
- Know the health risks associated with alcohol, tobacco and drug use.

B. Procedure

- 1. WIC staff shall provide exit counseling information to women at the most appropriate time, for example, at the postpartum recertification appointment.
- 2. Following a complete WIC nutrition assessment, staff shall decide the most relevant information to discuss, based on the participant's identified risk factors, needs, interests, and circumstances.
- 3. Topics discussed shall be documented in the WOW Nutrition Education screen. Referrals made shall be documented in the Client Referrals screen.
- 4. The booklet *Maryland WIC Guide for a Healthy New Mom* contains exit counseling information and shall be provided to women participants. Local agencies may substitute other materials that provide exit counseling information, with prior approval from the State Nutrition Education specialist.

References:

- 1. SFP 94-142, Provision of Exit Counseling
- 2. WIC Nutrition Services Standards, Standard 8
- 3. SFP 06-032, WIC Nutrition Education Guidance

Revisions:

- 10/2010 Changed B.4 to order from the Maryland WIC Distribution Center using Attachment 7.65C.
- 10/2013 Removed B.5. Modules no longer available.
- 10/2015 Changed *Health Tips for New Moms* to *Maryland WIC Guide for a Healthy New Mom*. Removed reference to Distribution Center.

Policy and Procedure 5.05 has been replaced by policy 2.39.

MARYLAND DEPARTMENT OF HEALTH WIC PROGRAM POLICY AND PROCEDURE MANUAL

Policy and Procedure Number: 5.06 Effective Date: October 1, 1995 Revised Date: October 3, 2023

SECTION: NUTRITION EDUCATION

SUBJECT: Annual Nutrition/Breastfeeding Services Plan

A. Policy

Local agencies shall develop an annual Nutrition/Breastfeeding Services Plan¹.

The Plan shall contain at a minimum:

- A description of the local agency's procedures for providing nutrition education and breastfeeding promotion and support to participants;
- A description of planned nutrition education and breastfeeding promotion and support activities and staff training for the next federal fiscal year; and
- An evaluation of completed nutrition education and breastfeeding promotion and support activities and staff training for the current fiscal year.

B. Procedure

1. The local agency shall:

- a. Develop the Plan using Attachments 5.06A-G, following the guidelines found in Attachment 5.06G.
- b. Submit the Plan by July 31 of the current federal fiscal year to the State Nutrition Services Unit.
- c. After review by the State Nutrition Services Unit, submit modifications as needed.
- d. After final approval, implement the Plan beginning October 1, of the next federal fiscal year.

¹ Nutrition services is defined as "the full range of activities performed by a variety of staff to operate a W IC Program, such as participant assessment and screening, nutrition education, nutrition, breastfeeding, and health promotion, food package prescriptions, and health care referrals. W IC nutrition services encompass not only what W IC offers to participants, but how W IC offers its services. At all levels this includes taking a fresh look at clinic environment, staff attitude, training and proficiency, materials and tools used, strategies for assessment, and nutrition education/counseling techniques." *WIC Nutrition Services Standards,* August 2013.

- e. Submit any changes to the Plan in writing to the State Nutrition Services Unit for approval.
- f. Maintain a current version of the Plan at its administrative office and make it available for review by staff conducting a management evaluation.
- 2. The local agency shall receive a reminder notice from the State, two months prior to the Plan's submission date that contains additional guidance as well as an electronic version of Attachments 5.06 A-G

Attachments:

- 5.06A Nutrition Breastfeeding Services Plan
- 5.06B Local Agency Nutrition Education Providers
- 5.06C Nutrition Breastfeeding Education for Participants
- 5.06D Breastfeeding Support Roles
- 5.06E Breastfeeding Month Activity Form
- 5.06F Locally Developed Nutrition Education and Breastfeeding Support Materials
- 5.06G Guidelines for Developing the Annual Nutrition Breastfeeding Services Plan

References:

- 1. 7 CFR 246.11
- 2. WIC Nutrition Services Standards, Standard 8

Revisions:

- 10/10 Revised Attachment 5.06A, Part 1, #6 to include a wider array of professional credentials to include RD, LDN, RN, IBCLC, and PC.
- 10/11 Revised Attachment 5.06A as follows: Added Participant Focused Contact. Rearranged several questions in more logical order. #4, Added "alcohol" and "lactation." #5. Changed to describe how this agency refers and documents. #6. Asked more specifically about coordinating agencies. #8. Added Hearing impaired. #9. Added question regarding which cultures are being served and how their needs are met. #11. Added attach list with State approval date if known. #13. Added three questions. 14. Added specific requirements and procedures. #15. Requested prior year Participant Focused and BF topics. #16. Deleted resubmission of entire Lesson Plans and handouts from prior year. #17. Required submission of completed Lesson Plan for each quarterly activity. #19. Requested copy of written information. #22. Refers to new BF Month Activity form. Added check box to delay submission of BF Month Plan. Added Part 5: FY 2012 BF Month Activity form. Added requirement for complete Lesson Plans, handouts, and descriptions of props. Incorporated Attachment 5.06B into 5.06A, Part 4.

10/12Updated 5.06A, Parts 1-4, as follows: #4 added Exit Counseling. #8 now includes Hearing Impaired. #9 asks for cultures, non-English speaking groups served. #11 asks to attach list with dates approved. #13 asks if annual participant survey is done, how done, and how used. #14 asks for specific topics and how to report. #15 asks for specific topics. #16 asks for completed evaluation of topic. #17 asks for a lesson plan for each topic. #18 Inserted: List current local agency employees and identify BF support roles. #20 added two categories. #23 added Part 5, and deferred submission of Breastfeeding Month Plan. 10/13 Updated 5.06A as follows: In #2, changed the number of required nutrition education contacts to at least 4 for all participants. Removed and renamed #7 as 5.06B, #18 as 5.06E, Part 4 as 5.06C and 5.06D, Part 5 as 5.06F. Renumbered items as needed. Renamed 5.06B as 5.06G. New #11 includes only allowed incentives and requires a nutrition message for each incentive. New 5.06B: Changed "HR" (High Risk) to "NC" (Nutrition Care). New 5.06 C: Revised format for Lesson Plans. Updated the Attachments list at end of 5.06. 10/14Updated 5.06 as follows: In B1.a., changed 5.06A to 5.06A-F and changed 5.06B to 5.06G. In B.2., changed three months to two months and 5.06A and 5.06B to 5.06A-G. Updated 5.06A as follows: In #11, changed CPU education topics and incentives for current year. Renamed Part 3 as Nutrition Education Activities Summary, and included #s 15-17. Changed #17 to require a list as well as attaching copies. Renamed Part 4 as Breastfeeding Promotion & Support, including #s 18-26. Changed #s 20 & 21 to include names of new Maryland WIC Pregnancy & Postpartum Guides, and requested list and copies of any other materials. Updated 5.06C as follows: In Methods, deleted Lecture, Health Fair, Overheads, and Video. Added Handouts/Brochures. Moved entire section to begin after questions #1-10. In Evaluation-Describe Results, changed "failures" to "challenges". Updated 5.06D as follows: Deleted Health Fair, Overheads, and Video. Added Handout/Brochure. In

Evaluation-Describe Results, changed "failures" to "challenges."

<u>Updated 5.06 F as follows:</u> In Methods, deleted Lecture, Overheads, and Video. Added Handouts/Brochures and Internet Download. Moved entire section to begin after Description of Activity.

10/15 Added Attachments 5.06H and I. Format revisions made to 5.06A, 5.06C and 5.06F.

07/16 Changed Subject Nutrition Services to Nutrition/Breastfeeding Services Updated 5.06 A as follows: In #11, updated category incentives. Eliminated Quarterly incentives. In #15, inserted b. Please attach a copy of the form you use to assess participant views of the effectiveness of the education.

> Updated 5.06 C as follows: Removed questions 7 and 8. In Staff Engagement, added #10: How will you check their knowledge? Updated 5.06 D as follows: Removed questions 4 and 5. In Staff Engagement, added #6: How will you check their knowledge?

Updated 5.06 F as follows: Added "Local Agency" information in the title.

Updated 5.06 G as follows: In section 3, removed bullet point about incentives. In 3.b. removed "lectures".

07/20 Added additional questions related to evaluation of online nutrition education by participants.

05/22

In B.1.a. and B.2. Changed Attachments A-I to A-G.

In 5.06.A., Q.15.A., replaced questions a. through k. with Question 1-10 using check boxes to simplify responses. In Q.11. requested copy of assessment form. In Q.12. requested a summary of collected data.

In 5.06A, Q. 15.B. questions a-d were replaced by Q 1-4, requesting information on who was assigned online education, when follow up occurred, how goals and changes were addressed, and participant feedback about online nutrition education.

In 5.06.A., Q.19-23 were replaced by direction to update attachment 5.06D. Q.20 inserted a chart to identify overall breastfeeding goals and objectives for coming year, check box questions on providing information on benefits and contraindications of breastfeeding, written materials provided, and a series of <u>questions to evaluate previous year's breastfeeding support activities. Added Q 24</u> <u>regarding changes to coming year's plan, and Q. 25. Requesting completed forms</u> <u>5.06.C for ongoing breastfeeding classes or support groups.</u>

Removed prior 5.06C and 5.06D. Replaced with revised 5.06C. Combined 5.06H & 5.06I. Renumbered attachments accordingly.

10/23 In 5.06A, #11. Added link for recipe cards.
In 5.06A, #16, removed "or D" for discontinued attachment.
In 5.06A, #17, added to submission instructions, to include PowerPoints and bulletin board drawings.
In 5.06D Added question regarding how to ask permission to share information

FY 20 Nutrition/Breastfeeding Services Plan for

Name(s) of person(s) who developed this plan:

□ Nutrition Education □ Breastfeeding	Participant Focused Counseling
□ Nutrition Education □ Breastfeeding	Participant Focused Counseling

□ Nutrition Education □ Breastfeeding	Participant Focused Counseling
---------------------------------------	--------------------------------

Part 1: Program Description

- 1. Print out, review, and attach the WOW report, Participant Risk Factors (condensed version) for your agency. Describe your local agency's goal for nutrition education for this fiscal year. Indicate any nutrition priority that you plan to address based on participant risk factors, national trends, or local agency needs.
- 2. This agency ensures that each participant is offered at least 4 nutrition/breastfeeding education contacts during the certification period through: □ Individual counseling at certification Individual secondary contacts

- □ Group nutrition education at class pick up □ Online Nutrition Education

☐ Mid-certification visits

- Phone counseling
- 3. This agency handles "no-shows" and refusals of nutrition education by: No Shows: Refusals:
- 4. This agency provides information about the dangers of substance abuse to all adult participants and caregivers of infant and child participants through:

□ Local-agency developed/procured materials (copy attached)

- \Box Advice given at time of certification
- □ Group classes

 Posters displayed in the clinic □ Videos shown in the clinic

- □ State-developed written materials
- □ Exit counseling

- 5. Describe how this agency refers and documents the referral of participants in need of high risk (Nutrition Care) counseling, or those who request counseling. Describe how CPA receives referral. Include expected CPA response time. Local Agency Nutrition Care procedures and protocols must comply with Policy & Procedure 5.03.
- 6. What Nutrition Education services or other health education services are provided by coordinating agencies?

AGENCY	SERVICE(S)
Health Department	
Extension Service/EFNEP	
Other (list)	

- 7. List current local agency employees who provide nutrition/breastfeeding education: Use Attachment 5.06B.
- 8. Describe how your agency serves populations with special needs:
 - Homeless
 Migrant farmworker
 Hearing impaired

 - □ Not applicable
- 9. Describe all cultures/languages spoken that your agency serves. How do you meet the needs of these groups?

- 10. Describe challenges to carrying out nutrition/breastfeeding education activities and how you address them:
 - □ Space limitations
 - □ Lack of staff

 - □ Not applicable

11. In the lists of incentives below, explain how you link each incentive with a nutrition message:

Category	Appt Type	Incentive	Related Nutrition Message
Infant	Cert	Mouth swab	
	MCV	Infant spoon OR	
		Open cup	
C1	Recert	Snack Buddy	
	MCV	Time to Eat English/Spanish	
C2	Recert	MyPlate Plate	
C2	MCV	Beach Ball	
C3	Recert	Apron	
C3	MCV	Water Bottle	
C4	Recert	Berenstain Bears	
		Bike Book	
		Physical Activity Book	
	Last Appt	Insulated lunch bag	
All Children	As needed	Toothbrush	
Pregnant	Cert	Chico bag	
Postpartum	Recert	Everyday Healthy Meals cook book	
BE, BP	Cert/MCV	BF or other water bottle	

C 1-4	As needeo	My Mom Is Breastfeeding book	
Quarterly	Nutrition E	Education Topics	
lf you □ G			ime for one quarter, please add the following information to that quarter's explanation: cipe cards (Specify Recipe Card Chosen)
			o Mealtime, although you do not have to answer all the questions. You must resubmit the form the
-	•	he evaluation completed.	uts and recipes digitally with your clients. Here is the link to all of the recipe
			1RRo1UuSqYI3EqCja4iXP5neaMSqWHuQY/view
Quarter	Dates	Title and Topic	
CPU 1 st	Oct 1-		
Qtr	Dec 31		
CPU 2 nd	Jan 1-		
Qtr	Mar 31		
CPU 3 rd	Apr 1-		
Qtr	June		
	30		
CPU 4 th	July 1-		
Qtr	Sept 30		
Other			

Attachment 5.06A

Part 2: Staff Training

12. Describe trainings provided to local agency staff during the past fiscal year.

□ Annual bloodborne pathogens refresher

 $\hfill\square$ Participant focused education staff training: Name the four topics you provided

 $\hfill\square$ Breastfeeding staff training is required. Name the topics you provided.

□ Other training

13. Describe trainings planned for local agency staff during the coming fiscal year.

□ Annual bloodborne pathogens refresher

□ Participant focused education staff training must be conducted a minimum of 4 times per year. Submit sign in sheets and staff evaluations to the State Nutrition and Breastfeeding Services Unit upon completion. Name four topics currently planned for the coming year

Attachment 5.06A

10/03/2023

 \Box Breastfeeding staff training is required. Name your topics for the coming year.

□ Other training

14. Describe any needs for State assistance/support in the coming year.

TOPIC AREA	NEEDS
Participant Nutrition Education Materials	
Staff Nutrition Education Training	
Breastfeeding Education	
Breastfeeding Materials	
Nutrition Care Training	
Nutrition Care Materials	
Incentives	
Others (list and explain)	

Part 3: Nutrition Education Activities Summary

- 15. A. Tell us how you assess <u>participant views</u> on the effectiveness of nutrition/breastfeeding education.
 - 1. How did you conduct assessments on the effectiveness of your nutrition/breastfeeding education this past FY? (select all that apply)

				Attachment 5.06A
	\Box in-person \Box phone \Box video conference	□ text □ webs	site	Click or tap here to enter text.
2.	When did you conduct assessments on the effectiveness of y	ID 🗆 CPU 🗆	eastfeeding education t ONE □ NC	his past FY? (select all that apply)
3.	How often were assessments completed? (select all that app	• /	Other (specify) Clic	k or tap here to enter text.
4.	How were the assessments provided and collected from the Link to an electronic survey (e.g., survey monkey, go Reviewed questionnaire by phone Gave out questionnaire during in-person visit		 Sent and received of Reviewed question 	questionnaire vial mail, text, email naire by video conference k or tap here to enter text.
5.	Who received the assessments/surveys? (Select all that appl		eeding participants	Parents/caregivers of infants and children
6.	How did you explain the purpose of the assessments to your Click or tap here to enter text.	participants?		
Attack	nment 5.06A	10/03/2023		Page 7 of 11

- 7. How did you evaluate the participant responses? Click or tap here to enter text.
- 8. What was your biggest surprise/insight from the participant responses? Click or tap here to enter text.
- 9. What were the most frequent responses you received? Click or tap here to enter text.
- 10. What changes do you plan to make as a result of the responses you received, including changes to your assessment tool? Click or tap here to enter text.
- 11. Please attach a copy of the form you used to assess participant views of the effectiveness of nutrition and breastfeeding education.
- 12. Please include a summary of your collected data.

15.B. Tell us how you assess participant views of the effectiveness of nutrition/breastfeeding online education.

- Who is assigned online nutrition education in your clinic? (Check all that apply.)
 Pregnant participants
 Breastfeeding participants
 Postpartum participants
 Infants
 Children
 High risk participants
- 2. When did you follow up with participants who took online nutrition education? Click or tap here to enter text.
- 3. How did you address their goals and the changes they make after completing the online nutrition education? Click or tap here to enter text.
- 4. Please provide any feedback from participants about doing online nutrition education.
 - a. Likes: Click or tap here to enter text.

Attachment 5.06A

- b. Dislikes: Click or tap here to enter text.
- **c.** Suggestions: Click or tap here to enter text.
- 16. Summarize completed nutrition activities for <u>last year</u> by resubmitting Attachment 5.06C, each activity with the evaluation completed. Do not resubmit your handouts or other materials. Submit the evaluation from the 4th quarter of the prior year, and the first 3 quarters from the current year.
- 17. Use Attachment 5.06C. Complete one form for each activity planned for the <u>coming year</u>. Submit the form, handouts, and all other materials with this plan including completed PowerPoints, bulletin board drawings, etc. (See Att. 5.06C for details).
- 18. This agency provides educational materials to participants that are: □ State developed

□ Local agency developed, procured, or downloaded materials. Complete Attachment 5.06F and attach one copy of each.

Part 4: Breastfeeding Promotion & Support

19. Update attachment 5.06D, preferably on Google drive, to list all current local agency employees and identify each person's breastfeeding support role(s). Be sure to use last year's (5.06E) completed document and revise it to reflect any changes since last year's submission.

20. Complete the chart to identify your agency's overall breastfeeding goal(s)/objective(s) for the coming year and strategies to accomplish these outcomes. (At least one overall goal and accompanying strategies should be identified for the upcoming fiscal year).

OVERALL GOAL/OBJECTIVE(S):	STRATEGIES TO ACCOMPLISH GOAL:
1.Click or tap here to enter text.	1. Click or tap here to enter text.
	2. Click or tap here to enter text.
	3. Click or tap here to enter text.
2.Click or tap here to enter text.	1. Click or tap here to enter text.
	2. Click or tap here to enter text.
	3. Click or tap here to enter text.

What writt	on oducational m	atorials are provided :	to participants to promote a	nd support broastfood	ling?
	leveloped materia	-	Guide to a Healthy Pregnan		C Guide to a Healthy New Mom
Local tach one cop	• • •	d, procured, or downlo	oaded materials. In coordina	tion with local agency	<pre>/ nutrition staff, complete Attachment 5.06F a</pre>
			motion and support activitie bjective? □ yes □ no	es from last year:	
e.	What feedback	did you get from staff a	nd/or participants? Click or ta	p here to enter text.	
		est? Click or tap here you? Click or tap here			
	ere to enter text. What would you		? Click or tap here to enter	text.	
i.	Comment on ho	w your Breastfeeding N	/onth (August 2021) activity w	orked out. Click or tap	here to enter text.
	act(s) of the new f	iscal voar's broastfoo	ding services plan is (are) di	fferent from what you	r agency did last year?
What asne			ang services plan is (ale) a	merene nom what you	i ugeney ala laot year .

Plans for Breastfeeding Month need be submitted between February 1 and April 30 of the fiscal year, using form 5.06E A reminder email will be sent during that time. Breastfeeding Month Plans will be reviewed and approved during the second quarter of the calendar year.

NAME	CPA	CPPA	Trainee ¹	RD	LDN	RN	IBCLC	PC	DTR	Other ²	Primary	Secondary	NC ³
1.													
2.													
3.													
4.													
5.													
6.													
7.													
8.													
9.													
10.													
11.													
12.													
13.													
14.													
15.													
16.													
17.													
18.													
19.													
20.													
21.													
22.													
23.													

List current local agency employees who provide nutrition education: PLEASE CHECK ALL THAT APPLY

Paraprofessional in Training

² Other: Be specific: Click or tap here to enter text.

³ Nutrition Care

24.							
25.							
26.							
27.							
28.							
29.							
30.							
31.							
32.							
33.							
34.							
35.							
36.							
37.							
38.							
39.							
40.							
41.							
42.							
43.							
44.							
45.							
46.							
47.							

Paraprofessional in Training ² Other: Be specific: Click or tap here to enter text.

³ Nutrition Care

FY 202_ Nutrition/Breastfeeding Education Activity for Participants Worksheet

Local Agency: Click or tap here to enter text. Quarter: Click or tap here to enter text.

Title of Lesson: Click or tap here to enter text.

1. <u>Quarterly Nutrition/Breastfeeding Education – WORKSHEET</u>

1. Learning Objectives: What Will the Participants Learn? Answer those that apply.

By the end of this lesson, the participant will

□ Gain the following KNOWLEDGE

Click or tap here to enter text.

□ Acquire the following SKILL

Click or tap here to enter text.

□ Change a specific BEHAVIOR

Click or tap here to enter text.

□Change an important ATTITUDE

Click or tap here to enter text.

2. Three Key Messages and 3 Supporting Statements for each

- a. Click or tap here to enter text.
 - Click or tap here to enter text.
 - Click or tap here to enter text.
 - Click or tap here to enter text.

- **b.** Click or tap here to enter text.
 - Click or tap here to enter text.
 - Click or tap here to enter text.
 - Click or tap here to enter text.
- **C.** Click or tap here to enter text.
 - Click or tap here to enter text.
 - Click or tap here to enter text.
 - Click or tap here to enter text.

3. Choose One:

□ Facilitated Group Discussion □ Individual Learner Centered Education

4. How will you provide the factual information?

PowerPoint: Title: Click or tap here to enter text.

Number of slides: Click or tap here to enter text.

□ Handout (limit one):

□ State Developed Handout Do NOT submit

Name of handout Click or tap here to enter text.

□ Prior Approved Developed, Downloaded, or Acquired Handout

Name of handout Click or tap here to enter text.

Submit eCopy or Link Click or tap here to enter text.

□ **NEW** Developed, Downloaded, or Acquired Handout

Name of handout Click or tap here to enter text.

Submit Nutrition Education Assessment Tool and an eCopy or a link Click or tap here to enter text.

Downloaded Media

□ YouTube Video.

Title: Click or tap here to enter text.

Link: Click or tap here to enter text.

□Video Download

Title: Click or tap here to enter text.

Link: Click or tap here to enter text.

Podcast

Title: Click or tap here to enter text.

Link: Click or tap here to enter text.

Bulletin Board Title/Topic: Click or tap here to enter text.

How will you use this Bulletin Board? Click or tap here to enter text.

Table Display Title/Topic: Click or tap here to enter text.

What will be in the display? Click or tap here to enter text.

How will the display be used in this discussion? Click or tap here to enter text.

Flip Chart Title/Topic: Click or tap here to enter text.

How will you use the Flip Chart? Click or tap here to enter text.

□ Other Props/Visual Aids/Food

Will any other props/visual aids/food be used in this presentation?

Name the props Click or tap here to enter text.

How will they be used? Click or tap here to enter text.

Game Title/Topic Click or tap here to enter text.

What materials will you use to play this game? Click or tap here to enter text.

Attach any components of the

Link to Game: Click or tap here to enter text.

5. Now that you have decided on your topic and method of presentation of your factual materials, decide on some Open Ended Questions to have ready to help you engage your participants in discussion. These questions should have no right or wrong answers.

Open Ended Questions: Questions that have no right or wrong answers. Use for Facilitated Discussion:

- 1. Click or tap here to enter text.
- **2.** Click or tap here to enter text.
- **3.** Click or tap here to enter text.
- **4.** Click or tap here to enter text.

6. How will you ask permission to share information with the participant, including suggestions for new ideas to try?

Click or tap here to enter text.

- 7. Returning to your Learning Objectives in #1, describe how you will evaluate whether or not you met your objectives?
- **1. KNOWLEDGE** Click or tap here to enter text.
- **2.** SKILL Click or tap here to enter text.
- **3.** BEHAVIOR Click or tap here to enter text.
- 4. ATTITUDE Click or tap here to enter text.

2. <u>Quarterly Nutrition/Breastfeeding Education Lesson Plan</u>

Title: Click or tap here to enter text.

3 Main Points	What are the 3 main points, with their supporting statements, that you will cover in today's lesson. Click or tap here to enter text.
Open Ended Questions	List 4 or 5 questions that have no right or wrong answers. Use them to engage your participants in the lesson. Click or tap here to enter text.
Introduction and Overview	Welcome your participants and tell them about today's topic: Today we will discuss/learn about/learn how to Click or tap here to enter text.
Description of Activity	Describe how you plan to conduct the Lesson step by step Click or tap here to enter text.
Concluding Statement	Today we talked about Click or tap here to enter text.
Evaluation	How will you evaluate what the participants learned from this lesson? Click or tap here to enter text.

3. Nutrition Education/Breastfeeding Staff Training Description

- 1. Which staff will provide the Nutrition Education to WIC participants?
 - \Box CPA \Box CPPA \Box IBCLC \Box BFPC
 - Other Click or tap here to enter text.
- 2. Who will train the staff to provide the nutrition education? Click or tap here to enter text.
- 3. Describe how, when, and where you will train staff to present this information

How? Click or tap here to enter text.

When? Click or tap here to enter text.

Where? Click or tap here to enter text.

- 4. How will you assess the staff's competence to educate WIC participants on this topic?
 - □ Exam/Quiz □ Observation □ Role Play
 - Other Click or tap here to enter text.

Describe the training Click or tap here to enter text.

4. Staff Evaluation of FY 2023 Nutrition/Breastfeeding Education

To be submitted with your FY 2024 Plan

Local Agency: Click or tap here to enter text.

Quarter: Click or tap here to enter text.

Title of Lesson: Click or tap here to enter text.

How did the staff who provided the FY 2023 Nutrition/Breastfeeding Education evaluate the success/failure of this Lesson?

What were your Learning Objective(s) for the participants?

□ Knowledge	🗆 Skill	Behavior	Attitude
-------------	---------	----------	----------

Describe how this lesson did/did not deliver its Key Messages and meet its Learning Objectives.

Click or tap here to enter text.

What did staff find were the greatest successes of this lesson?

Click or tap here to enter text.

What were the biggest challenges staff faced in presenting this information?

Click or tap here to enter text.

What surprised you/your staff about this lesson and/or how participants responded?

Click or tap here to enter text.

What would staff do differently if they were going to do this lesson again?

Click or tap here to enter text.

Access Pre-Filled Form and Complete in Google Drive Local agency breastfeeding support roles Local Agency Name: _____

Name	Breastfeeding Roles	Date roles agreed upon	Progressing to knowledge level	Date meets knowledge level	Not yet initiated
1.					
2.					
3.					
4.					
5.					
6.					
0.					
7.					
8.					
9.					
10.					
10.					

11.	upon	Progressing to knowledge level	Date meets knowledge leve	
				Not yet initiated
12.	 			
- 10				
13.				
14.				
14.				
15.				
16.				
17.				
18.				
19.				
13.				
20.				

Part 5: FY 20____Breastfeeding Month Activity Plan Due April 30

Please be specific. Describe overall idea, and submit components (i.e., handouts, powerpoints, bulletin board mock-ups) as part of this plan. Title/Subject of Activity: _____ Date(s) for Activity: _____

Objective of Activity:

Description of Activity:

Please indicate all of the following that will be included:

Method	Check if included	Additional Material to Submit	Method	Check if included	Additional Material to Submit
Facilitated Discussion, Class, and/or Support Group		Submit completed lesson plan (5.06C)	Handout(s)/Brochure(s)/ Internet Download(s)		Submit. Include handout approval form if not already on approved list
PowerPoint		Submit PowerPoint	DVD		Submit name of DVD
Tabletop Display		Submit mock-up	Game		Submit
Newsletter		Submit newsletter	Social Media Post		Submit
Bulletin Board		Submit mock-up	Children's Activity		Indicate activity
Demonstration			Learner Self-paced		
Guest Speaker			Flip Chart		
Health Fair			Props		
Other:					

Will incentive items be provided?

No

□ Yes* List items and submit pictures: Click here to enter text.

Will food be provided: \Box No

☐ Yes Indicate funding source: Click here to enter text.

Attachment 5.06E

05/25/2022

FY 20____ Local Agency Developed, Procured, or Downloaded Nutrition Education and Breastfeeding Materials

- List all locally developed, procured, or downloaded materials that your local agency uses when providing nutrition and/or breastfeeding education. Attach one copy of each.
- Handouts NOT previously approved **must have** an accompanying completed Educational Materials Assessment form.
- Materials developed by the State and/or those available through the Maryland WIC Distribution Center ARE APPROVED for use and **should NOT** be included on this list.
- If you DO NOT use any locally developed, procured, or downloaded materials check this box.

Name of Handout	Author/Source	Type of Education	Developed, Procured or Downloaded	Intended Use	How Often

Guidelines for Developing the: Annual Nutrition/Breastfeeding Services Plan

1. Summarize your accomplishments for the current fiscal year.

a. Complete the Actual Evaluation sections of the Plan for activities completed during the current fiscal year.

b. Compile all outlines, factsheets, pamphlets, and other materials used to carry out and support your activities.

Start the process by evaluating the results of your activities this year. What worked well? Did anything not work well? What would you do differently? If you did not achieve the objective(s) you set for any activities, is it important to try to reach the objective in the next year?

Are there any barriers that get in the way of effective nutrition education? Is there anything that you can do about them? Who might help you?

2. a. Using Attachments 5.06 A-F, describe your local agency regarding:

- How nutrition education is offered to participants and their caregivers and documented in the participant's record.
- Staff and others who provide nutrition education, participant focused staff training, and breastfeeding promotion and support.
- Barriers to providing nutrition education and suggestions to alleviate them.
- How high risk nutrition services are provided to participants at high nutritional risk.
- How information on the dangers of substance abuse during pregnancy and lactation is provided to all adult participants and the caregivers of infant and child participants.
- How the educational needs of special populations are met.
- How the local agency assesses the effectiveness of its nutrition education activities and how this information is used to improve services and reduce refusals for nutrition education.
- Plans for staff training.

b. Print out and review the WOW Risk Factor Report for your agency.

3. Develop specific plans for nutrition education activities for participants and for staff training.

Think about your potential audience for nutrition and breastfeeding activities. What do participants want to learn more about? Have you surveyed them? Is there a need to in-service our "partners" in the community so that we provide participants with the same messages? Are there any special programs within your local health department that you wish to partner with? What are your staff training needs?

Develop your plans for nutrition education and breastfeeding activities. Develop a lesson plan for each activity. "A lesson plan is a working document that helps you organize, order, and approach all of the tasks involved in teaching." (1)

A lesson plan should include:

- One or two measurable learning objectives;
- 2 or 3 Key messages to be covered
- Educational activities: experience-based open-ended questions, activities, props, visual aids and/or handouts to be used to engage participants in the learning experience
- A description of the process you will use to educate staff who will provide this information
- Resources to be used; and
- An evaluation plan.
- a. Write one or two learning objectives that are desirable outcomes of your activity. An objective is a statement that describes an expected change in knowledge, behavior, beliefs, or attitudes of participants. Put more simply, what is it that you want participants to "know, do, or feel" as a result of the activity? (1)

Objectives should be simple, specific, and measurable. For example:

Eighty percent of participants from a ten percent sample will correctly state one health benefit associated with eating five or more servings of vegetables and fruit daily.

Eighty percent of participants from a ten percent sample will name one vegetable or fruit serving that they are willing to try.

Decide upon the tool that you will use to measure your objectives. Examples include post tests, a show of hands, verbal responses, and written or verbal goals.

b. Plan the type of activity that best meets the needs and learning styles of your audience. Examples of activities include facilitated discussion groups, support groups, interactive learning displays, health fairs, and videotape/discussion sessions. (Remember that active learning is more effective than passive learning!)

Provide as much detail in your plan as possible, including an outline of what you intend to say, resources to be used, handouts, and speakers. Indicate the evaluation format that you intend to use.

Send the completed Nutrition Services Plan (1 – 3 above) to the State Nutrition Services Unit by July 31 of the current fiscal year. You may request technical assistance from the Unit for developing your plan.

References

- 1. Creative Training Techniques Handbook, Robert W. Pike, CSP, Lakewood Books, 1994.
- 2. California WIC Program Recipe for Successful Group Education

Policy and Procedure 5.07 is deleted as of 10/01/2013

MARYLAND DEPARTMENT OF HEALTH WIC PROGRAM POLICY AND PROCEDURE MANUAL

Policy and Procedure	Number: 5.08
Effective Date:	July 1, 1992
Revised Date:	July 1, 2016

SECTION:	NUTRITION BREASTFEEDING EDUCATION
SUBJECT:	Development or Procurement of Written Materials and Audiovisual Aids

A. Policy

Nutrition education or breastfeeding materials used with WIC participants should be appropriate and consistent with federal and State WIC nutrition/breastfeeding education policies.

B. Procedure

- A local agency considering the development or procurement of an item for use with WIC participants, such as a pamphlet, brochure, flip chart, or DVD shall contact the Nutrition Education Specialist (if nutrition education) or the Breastfeeding Coordinator (if breastfeeding promotion or support) to discuss the item prior to incurring costs.
- 2. Local agency-developed or purchased materials shall be written at a level suitable for low-literacy readers and shall be translated as needed into language(s) appropriate for the population it serves.

The USDA nondiscrimination statement in Policy and Procedure 7.00 shall be used on all developed publications, handouts, leaflets, and brochures that identify or describe the WIC Program.

- 3. Nutrition education materials that advertise or provide coupons for specific product brands shall not be provided to WIC participants or made available in WIC waiting areas.
- 4. Attachment 5.08A contains additional guidance for the development and evaluation of written materials.
- 5. Copies of approved nutrition education or breastfeeding promotion and support materials developed by local WIC agencies shall be submitted with the Annual Nutrition/Breastfeeding Services Plan. The State WIC Agency will maintain a list of the approved items in SharePoint for sharing with other local agencies.

Attachment:

5.08A Written Materials

References:

- 1. 7 CFR 246.11
- 2. 7 CFR 246.8
- 3. WIC Nutrition Services Standards, Standard 9

Revisions:

- 01/2012 Revised B.3. Nondiscrimination statement as per STAR 2011 Civil Rights review.
- 10/2013 Revised B.3. Nondiscrimination statement per USDA 5/24/13.
- 10/2014 In B.1, replaced video with DVD. Inserted B.4. Directed that nutrition education materials or coupons for specific branded products not be given to WIC participants or made available in WIC waiting areas. In B.6. (previously B.5) replaced "placed in the State WIC Office Nutrition Education Resource Center" with submitted with the Annual Nutrition/Breastfeeding Services Plan. The State WIC Agency will maintain a list of the approved items in SharePoint."
 Deleted previous B.6 as equipment is covered in Policy and Procedure 6.06; deleted 'Equipment' from title of policy.
- 07/2016 Referenced Policy and Procedure 7.00, changed Nutrition education to Nutrition/Breastfeeding education, changed Breastfeeding Promotion Coordinator to Breastfeeding Coordinator.

Written Materials

Get to the point, FAST! - Joe Marks, University of Missouri

Develop written materials that will be read.

Written materials, such as factsheets, brochures, questionnaires, bookmarks, and newsletters, reinforce information provided verbally or provide supplemental information. To be effective, the written material must be read and its content understood. The material must gain the attention of the learner and sufficiently motivate her/him to read it. The material should be attractive and engaging. What can you do to "catch her eye?" Andy Goodman (1) says, "Capture the reader's attention like a stop sign and direct it like a road map."

Once you get the reader's attention, the written material should engage her to continue to read. Use catchy sub-headings. Use illustrations that the reader can relate to and that reinforce the written information. The text should be readable and flow in a logical order. The information should be clearly conveyed so that it will be comprehended. Ideally, the reader will retain and use the information.

Allow the reader to "take ownership" of the material. Include space on the handout for participants to write their own ideas. For a brochure, create lines for writing down information about the participant.

Evaluate your materials. Ask participants to give you feedback. For a newsletter, make an offer of a small incentive, such as a magnet, that you will send to participants who call the office with feedback.

Follow the "golden rules" for written materials.

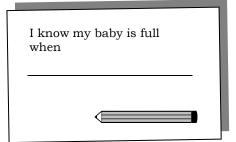
• Use a font size and type that is readable.

Use one font style, preferably a serif font (such as Times New Roman.)

A non-serif font looks like this, without the little lines or tags.

The font size should be 12 to 14. Margins should be left-justified (not fully justified where the page of text looks like a block with the right edges of text all lined up). Use upper and lower case, not all-capital letters.

WRITING LARGE SECTIONS OF TEXT USING ALL-CAPITAL LETTERS IS NOT RECOMMENDED BECAUSE IT IS TOO DIFFICULT TO READ.



Write text so it is read in a left-to-right direction. This is how readers have been taught to read. Keep paragraphs short. Use "mini-paragraphs of no more than 2 to 4 short sentences.

• Use a simple, organized layout.

Use plenty of "white space." Use "subheadings" that give the reader some idea of what the next section is about. Use illustrations that help explain or clarify text. Avoid placing text over illustrations or watermarks. It is difficult to read. Use bullets or numbering to guide the reader through a series of steps. If the budget permits, use a higher weight paper so that when you have double-sided print, the text on the back side does not show on the face side.

• Write simply and directly.

Use simple words instead of technical, multi-syllable ones. Use positive, not negative statements. Keep the sentence length short. Use the active (not passive) voice. Use specific words, not idioms. Say soda and chips instead of junk foods, and vegetables instead of veggies. Avoid abstract statements like, "get your veggies on the go." Specific words are clearer than general terms.

• Evaluate readability and comprehension.

Test a draft of your written materials before you print them. Test the reading level of the text with a tool such as the Fry Graph Reading Level Index or Smog Readability Formula. (4) A 5th grade reading level is recommended. Let participants and coworkers read what you have written and provide feedback regarding its clarity. If your written materials are translated into other languages, get someone to read the translated version against the English version to make sure that the content is correct.

Poor readers tend to:

- Read slowly, often one word at a time.
- Skip over words that are unfamiliar.
- Tire quickly.
- Miss the meaning or context of the sentence.

Last but not least: check your spelling! Keep these golden rules in mind as you purchase, develop, or reproduce written materials. A checklist for evaluating written materials follows.

If you plan to photocopy a written material, remember that copyrighted publications (designated with the symbol © or ® should **not** be photocopied in large quantities (after all the companies want you to purchase them!). Public domain (non-copyrighted) publications can be photocopied or reprinted, but the source should be acknowledged.

You can use the simple checklist below to evaluate written materials. Many other checklists are available.

	Checklist for Written Materials (2,5)
✓	My written materials:
	Are attractive.
	Contain no more than 5 to 7 key points.
	Contain practical information.
	Use simple words and short sentences.
	Use illustrations that reinforce the text and that are relevant to my audience.
	Are uncluttered.
	Contain information organized in a logical sequence.
	Read at no higher than a 5 th grade reading level (as checked by a readability formula)
	Are respectful of all of our participants.

The USDA National Agricultural Library Food and Nutrition Information Center (FNIC) has developed a Health Literacy Resource List for Educators. This guide contains additional information about developing educational materials and is available from:

http://fnic.nal.usda.gov

References:

- 1. Goodman, Andy. Why Bad Ads Happen to Good Causes. Cause Communications, 2002.
- 2. United States Department of Agriculture. The Idea Book: Sharing Nutrition Education Experiences, 1981.
- 3. Nitzke, Susan, et al. Writing for Reading. Guide for Developing Print Materials in Nutrition for Low Literacy Adults, University of Wisconsin Extension, 1986.
- 4. Writing and Designing Print Materials for Beneficiaries: A Guide for State Medicaid Agencies, U.S. Department of Health and Human Services, 1999.
- 5. Facilitative/Experiential Teaching Ideas, Ellen Schuster, PhD, Oregon State University Extension Family & Community Development..

MARYLAND DEPARTMENT OF HEALTH WIC PROGRAM POLICY AND PROCEDURE MANUAL

Policy and Procedure Number: 5.09 Effective Date: October 1, 1995 Revised Date: July 31, 2023

SECTION: NUTRITION EDUCATION

SUBJECT: Breastfeeding Promotion and Support

A. Policy

Overview:

The Maryland WIC Program strongly endorses exclusive breastfeeding as the optimal method of infant feeding unless medically contraindicated (see Policy and Procedure 5.10) and expects local agencies to promote breastfeeding and support those who choose to breastfeed. In order to best establish breastfeeding, the sole WIC benefit for exclusively breastfeed infants during the first month of life is breastfeeding support.

The Maryland WIC Program's philosophy is to position breastfeeding as the normal way to feed babies and assume all participants are breastfeeding or planning to breastfeed. All staff are responsible for breastfeeding promotion and support. Attachment 5.09A identifies those responsibilities within each staff person's role.

Maryland WIC Staff Breastfeeding Training is required for all new WIC staff except peer counselors, who receive the *Learn Together, Grow Together with Peer Counseling* training that encompasses both the USDA WIC Breastfeeding Curriculum for peer counselors and WIC on the Web (WOW) training on the use of the areas peer counselors access. *The Maryland WIC Program Breastfeeding Kardex* and *Breastfeeding Protocols* contain accurate, up-to-date information for staff who have received breastfeeding training to use as resources when responding to breastfeeding related questions.

The Maryland WIC Program recognizes that some early breastfeeding complications can arise that inhibit the ability to exclusively breastfeed initially. In these instances, a small amount of supplementation can help provide nutrition while establishing breastfeeding. A Competent Professional Authority (CPA) may issue one can of powder formula (up to 104 oz. reconstituted) per month from WIC for an infant less than 1 month old with appropriate documentation for the following specific breastfeeding complications:

- 1. BE or BP Mostly has underdeveloped glandular breast tissue or breast surgery with incisions near the nipple
- 2. Premature infant receiving breast milk mixed with formula powder to increase calories
- Infant with an inborn error of metabolism requiring a limitation in the daily amount of breastfeeding – see Policy and Procedure 3.06: Medicaid Payment for Exempt ("Special") Infant Formula and Medical Foods
- 4. Infant with weak or ineffective suck
- 5. Infant with difficulty latching onto the breast
- 6. Infant with Down syndrome or other neurological disorder that affects breastfeeding
- 7. Infant with cleft lip/palate or other congenital condition that affects breastfeeding

All infants provided one can of powder infant formula during the first month of life must have a recommendation from either an International Board Certified Lactation Consultant (IBCLC) or Health Care Provider and those with latch-on difficulty, poor suck, or feeding difficulty (latter four listed above) must be receiving follow-up with an IBCLC.

With the passage of the Child Nutrition and WIC Reauthorization Act of 1989 (Public Law 101-147) Congress added special emphasis to WIC's responsibility to encourage breastfeeding. The Act specified that a minimum amount of the national WIC funding for states' nutrition services and administrative grants (above the amount specified for nutrition education) be spent annually for breastfeeding promotion and support programs. Public Law 103-448 increased this minimum.

In accordance with Public Law 101-147, the Maryland WIC Program has established the following infrastructure to facilitate breastfeeding promotion and support efforts:

1. <u>Adoption of the USDA definition of breastfeeding:</u> For categorical purposes, the Maryland WIC Program has adopted the USDA, Food and Nutrition Service definition of breastfeeding: "the practice of feeding a mother's breastmilk to her infant(s) on the average of at least once a day."

A non-birth mother who is breastfeeding an infant she is legally responsible for may be certified as a breastfeeding mother if all of the following criteria are met:

- The non-birth mother meets the eligibility requirements of residency, income, and nutritional risk. She may qualify for a nutritional risk if the infant she is breastfeeding is found to be at nutritional risk.
- The non-birth mother provides breastmilk to the infant on the average of

at least once per day.

- The infant being breastfed is currently certified on WIC.
- The birth mother of this infant is not certified on WIC as a breastfeeding mother of this infant.

The non-birth mother's certification on WIC ends when she discontinues breastfeeding the infant at least once a day or the infant turns one year old, whichever comes first. Since this mother did not give birth to the infant, she cannot be changed to a postpartum category participant.

- 2. <u>Designation of a State Breastfeeding Coordinator:</u> The Maryland WIC Breastfeeding Coordinator oversees WIC breastfeeding promotion and support efforts statewide, serves as chairperson for the Maryland WIC Breastfeeding Planning Committee, provides local agencies with technical assistance in breastfeeding education, promotion and support, and evaluates the breastfeeding component of local agency annual Nutrition and Breastfeeding Services Plans.
- 3. <u>Provision of breastfeeding aids:</u> Breast pumps, nursing pads, breast shells, nipple shields, feeding tube devices (i.e. supplemental nursing systems), and nursing bras are available through various local agencies within the Maryland WIC Program. (For more information about breastfeeding aids, see Policy and Procedure 5.11 and 5.12).
- 4. <u>Training of local staff to promote and support breastfeeding:</u> The Maryland WIC State Agency provides a multi-tiered breastfeeding training for all staff who interact with WIC participants. Breastfeeding information is included as part of WIC Wise 1, WIC Wise 2, Glow and Grow, and CPA new employee trainings (see Policy and Procedure 7.66). Attendance at WIC Wise 1 is required prior to WIC Wise 2 and WIC Wise 2 must be completed prior to attending Grow and Glow.
 - a. **WIC Wise 1** focuses on attitude, why breastfeeding is important, policies, and basic information new staff need to know, including appropriate referrals.
 - b. **WIC Wise 2** adds depth to what has been already presented, highlighting exclusivity of breastfeeding, simple anatomy and physiology of breastfeeding, basics of breastfeeding, baby behavior, and counseling skills.
 - c. **Grow and Glow**, a two-day, non-consecutive training further adds depth, highlighting feelings about breastfeeding, counseling strategies, prenatal breastfeeding assessment and education, how to recognize appropriate position and latch, potential difficulties breastfeeding parents encounter, and equipment/breastfeeding aids.

The trainings are designed to encourage positive attitudes toward breastfeeding, motivate staff to maintain "breastfeeding friendly" clinic environments, provide staff with ways to recognize when breastfeeding may or may not be done correctly and an understanding of what staff can do to assist breastfeeding dyads, including making appropriate referrals when needed.

d. CPA Training provides information for CPAs regarding breastfeeding policies, breastfeeding risk codes, and details how to interpret the *Medications and Mothers' Milk* reference when researching medication questions.

Additional staff breastfeeding training is available and advanced training is provided for staff with greater responsibility for breastfeeding promotion and support.

- 5. <u>Evaluation of breastfeeding promotion efforts:</u> A breastfeeding surveillance system provides quarterly reports on breastfeeding incidence, prevalence, duration and exclusivity for evaluation of WIC breastfeeding promotion and support efforts statewide and by each individual local agency. The Maryland WIC Breastfeeding Coordinator reviews evaluation results with the local agencies and assists as needed to improve outcomes.
- 6. <u>Education about breastfeeding precautions and contraindications:</u> Guidelines related to breastfeeding precautions and contraindications are found in Policy and Procedure 5.10.

B. Procedure

The local agency shall foster an environment and deliver WIC services in a manner that endorses breastfeeding as the preferred method of infant feeding by:

1. Encouraging all prenatal participants to breastfeed (unless medically contraindicated). All prenatal participants, at the time of certification, shall be given the brochure *Guide to a Healthy Pregnancy*, which describes both the importance of breastfeeding and breastfeeding precautions and contraindications. For more information related to breastfeeding precautions and contraindications, see Policy and Procedure 5.10.

2. Promoting and supporting breastfeeding using printed, audiovisual, and display materials.

- 3. Creating and maintaining a breastfeeding friendly environment by:
 - a. Using educational materials, social media posts, and office supplies (including coffee mugs, pens, posters and note pads) that are free of bottle feeding (except for nursing bottle caries, baby-paced bottle feeding materials, and bottles shown to collect expressed milk in

breast pump materials), and formula advertisements.

- b. Storing infant formula out of view of participants.
- c. Assuming participants are breastfeeding or planning to breastfeed.
- d. Exhibiting positive staff attitudes towards breastfeeding at each participant contact, including telephone, texting, and email contacts.
- 4. Supporting breastfeeding by:
 - a. Answering questions the participant/family has related to breastfeeding.
 - b. Using the *Maryland WIC Program Breastfeeding Kardex* and *Breastfeeding Protocols* as the designated resources when responding to breastfeeding related questions.
 - c. Offering and providing assistance with positioning and latch.
 - d. Providing breastfeeding anticipatory guidance appropriate for each participant's age.
 - e. Following up with breastfeeding participants to check on progress or breastfeeding status, provide additional information as needed, update the management information system, and schedule follow-up breastfeeding support appointments, as appropriate.
 - f. Providing breastfeeding aids such as breast pumps, nursing bras, breast shells, and supplemental nursing systems as appropriate.
 - g. Providing referrals to other sources of breastfeeding support within WIC and the community as appropriate.

5. Having a Local Agency Breastfeeding Coordinator. The Local Agency Breastfeeding Coordinator shall be a DBE or a CPA with breastfeeding expertise (unless an exception is granted in writing from the State Director), and performs the roles and responsibilities of a DBE or CPA, on a regular basis. Ideally the same person should remain as Breastfeeding Coordinator for the fiscal year. The Local Agency Breastfeeding Coordinator will be responsible for:

- a. Attending quarterly Breastfeeding Coordinator Meetings.
- b. Disseminating breastfeeding promotion and support information to and from the State Agency Breastfeeding Services staff.
- c. Assisting with training in breastfeeding promotion and support for local agency and local health department staff.
- d. Developing and implementing the breastfeeding component of the local agency's annual Nutrition and Breastfeeding Services Plan and attending the Nutrition and Breastfeeding Services Plan Workshop.
- e. Establishing and utilizing a referral system within WIC, and with other health professionals within the health department and community to provide support to breastfeeding women.
- f. Recommending breastfeeding aids that are appropriate for the local agency's participants. If the Local Agency Breastfeeding Coordinator is not a DBE, this recommendation shall be determined by consulting a DBE.

The Local Agency Breastfeeding Coordinator shall be given at least 2 hours per week to fulfill Local Agency Breastfeeding Coordinator administrative duties.

6. Assuring that the local agency employs at least one designated breastfeeding expert (DBE). Local agencies with larger caseloads are encouraged to employ more DBEs. As a best practice, it is recommended that the DBE, when possible, be an International Board Certified Lactation Consultant (IBCLC). Those fulfilling the DBE role shall:

- a. Have a minimum of one year experience in routinely counseling mother/infant dyads beyond normal breastfeeding issues.
- b. Be an International Board Certified Lactation Consultant (IBCLC), Registered Nurse (RN), Registered Dietitian (RD), nutritionist (Master's or Bachelor's degree in Nutritional Sciences, Community Nutrition, Clinical Nutrition, Dietetics, Public Health Nutrition, or Home Economics) with an emphasis in nutrition, or has completed a minimum of 8 college courses from an accredited institution in health sciences to include at least some of the following areas: Human Anatomy, Human Physiology, Biology, Infant Growth and Development, Nutrition, Counseling Skills, Sociology, and Clinical Research.
- c. Successfully complete all levels of the WIC Breastfeeding Training Curriculum provided by the State WIC Agency, as well as successfully complete any post-test and competency checklists that are available for this position. IBCLC's are considered DBE's prior to completion of this training and shall complete this training and evaluation component within 6 months of hire.
- d. Acquire at least 3 hours of ongoing lactation continuing education annually. It is expected that the DBE will attend continuing education outside of WIC offerings.
- e. Assist WIC participants with complex breastfeeding challenges, as needed, and at least monthly.
- f. Participate in State-WIC DBE meetings and communications.
- g. Serve as a resource to whom local agency staff yield when breastfeeding issues and recommendations are beyond their scope of practice.

DBEs may fulfill other roles within WIC but must be allotted reasonable time to attend to participants' complex breastfeeding issues, as they arise. If performing administrative breastfeeding duties, including staff training, preparation time outside of attending to participants shall be allotted.

7. Sending all staff (except administrative staff, who shall attend, at minimum, WIC Wise 1 breastfeeding training and peer counselors, who should be trained per Policy and Procedure 5.13) to WIC Wise 1, WIC Wise 2, and Grow and Glow (parts 1 and 2) as part of their new employee breastfeeding training. Staff shall be registered in each of these trainings at the first opportunity after each staff person's hire date. Refer to Policy and Procedure 7.66.

8. Food packages of breastfeeding dyads shall be prescribed in coordination with one another. Infant formula supplements are discouraged for breastfed infants, especially during the first month of life when establishment of breastfeeding should take precedence. Powdered formula shall be provided to breastfed infant participants who receive supplementation, since it can be prepared in small quantities, as needed, and has a longer shelf life once opened. Food packages shall also be tailored limiting the amount of formula provided to a volume that most closely matches the formula volume being consumed (see Policies and Procedures 3.01A and 3.02).

9.

When a lactating participant expects to be separated from their infant for more than two hours, they should be encouraged to express their breastmilk for a supplementary feeding. Those wishing to do so should be assisted to obtain a breast pump through their insurance, when possible, and may be given a breast pump when unable to acquire an appropriate pump through insurance (see Policy and Procedure 5.11).

Attachments:

5.09 A Maryland WIC Staff Roles in Breastfeeding Promotion and Support

References:

WIC Final Policy Memorandum #96-001: Non-Birth Mothers Certified as Breastfeeding Women, October 4, 1995.

Revisions:

10/09 Added language to reflect USDA food package changes effective 10/09; Added breastfeeding support requirements, philosophy of assuming participants are breastfeeding/planning to breasted, and updated food package prescription guidance for breastfed babies and lactating mothers. Added information regarding situations when one can of powdered formula could be provided for infants during the first month of life. Added Attachments 5.09A and 5.09B.

10/10 Corrected reference attachment 5.09A in paragraph 2 of this policy. Clarified section on providing one can of powdered formula for an exclusively breastfeed infant less than 1 month old. Only a CPA can assign a P3 food package with documentation of a specific breastfeeding complication, as previously defined in this policy, from a physician or IBCLC. Updated section on training of local staff to promote breastfeeding.

10/11 Added reference to Breastfeeding Protocols in page 1 paragraph 2. Added bullet point, 'Mother has underdeveloped glandular breast tissue or breast surgery with incisions near the nipple,' on page 1. Reworded and bulleted description of training of

local agency staff to page 3 number 4. Added prevalence and exclusivity to page 3 number 5. Changed formula product names to

bottle feeding and formula advertisements to page 4 number 3. Added, 'and Breastfeeding Protocols,' to page 4 number 4. Appendix 5.09A: changed The State WIC Breastfeeding Promotion Coordinator in conjunction with the Chief of Breastfeeding Services

to The State WIC Breastfeeding Coordinator/Chief of Breastfeeding

Services on page 1. Appendix 5.09B: Added when baby >4 wks. old to table for Mostly, Food Package, Baby and Mother on page 1. Added bullet point, 'Mother has underdeveloped glandular breast tissue or breast surgery with incisions near the nipple,' to page 1. Added, 'unless medical exception met (see page1),' on

page 2.

10/12 Added training requirement (completion of WIC WISE 1, WIC WISE 2, and Grow and Glow (parts 1 and 2) as part of new employee breastfeeding training. Added information regarding food package prescription changes during the first 4 weeks of life for exclusively breastfed infant/mother dyads.

10/13 Changed State Breastfeeding Promotion Coordinator to

State Breastfeeding Coordinator. Added nursing bras within list of

breastfeeding aids provided. Changed Local Agency Coordinator will designate a Local Agency Breastfeeding Coordinator who is a CPA with breastfeeding expertise. Added attendance at Breastfeeding Coordinator Meetings as part of Local Agency Breastfeeding Coordinator's role. Appendix 5.09A Changed Breastfeeding Promotion Coordinator to Breastfeeding Coordinator. Added referrals to WIC Support Staff roles. Appendix 5.09B Added best practice is to follow-up during the first month of life. Changed should to shall for tailoring formula supplement. Changed Table 2 to reflect that exclusive breastfeeding mothers of multiples is a BE category and her food package is BEM.

10/14 Clarified that follow-up for breastfed infants in the first month of life who receive the P-3 exception package must be with an IBCLC. Clarified that breastfeeding information within this policy refers to both breastfeeding promotion and support. Added New CPA Training as a new employee training that contains breastfeeding information. Updated name of handout for pregnant women to *Guide to a Healthy Pregnancy*. Clarified that nursing bottle caries and breast pump information are the only educational material that can include bottle feeding or bottles. Clarified that Local Agency Breastfeeding Coordinator is expected to attend Nutrition Services Plan Training. Clarified in Attachment 5.09B that formula given to mostly breastfed infant in first month of life must be limited to a P-3 package.

10/15 Deleted reference to specific breastfeeding complication requiring formula supplementation, as that would disqualify the infant from being exclusively or fully breastfed. Clarified training requirement for WIC staff vs. WIC peer counselors. Added breastfeeding risk codes as part of CPA training. Added requirement to check breastfeeding status and document in the management information system. Clarified that a breastfeeding woman who is also pregnant receives the equivalent of a BE food package. Clarified role of State Breastfeeding Peer Counselor Program Coordinator in Attachment 5.09A. Added table in attachment 5.09B showing food packages for women who are pregnant and also breastfeeding an infant.

6/17 Changed references for WIC checks to WIC food benefits. Changed Breastfeeding Promotion Committee to Breastfeeding Planning Committee. Added Paced Bottle Feeding materials as an exception when bottles are pictured/shown in the WIC clinic. Edited description of WIC WISE 2 to include baby behavior. Moved tailoring of food packages to the description of WIC WISE 1.

11/17 Attachment 5.09B edited to remove P3 reference and replaced with reconstituting to \leq 104 oz. Minor format changes.

7/18 Edited to clarify that one can of formula in the first month of life can only be provided when one of the situations listed exists. Corrected referral of WIC definition of breastfeeding to reflect this is a USDA definition. Clarified food package changes and tailoring to be consistent with eWIC terminology and procedure. Edited 5.09B to update food package terminology to be consistent with current terminology.

11/19 Edited that when infants, previously IBE, are no longer breastfeeding in the first month, benefits can only be reissued if the mother has not used her benefits, or when the benefits spent combined with those reissued do not exceed what she would otherwise be allowed to get as a WPP. Added information about the requirement for at least one DBE including background and expectations of that individual. Added that BF Coordinator must consult with DBE on BF Aids needed if BF Coordinator is not a DBE.

07/23 Added information of allowing non-birth mothers who are breastfeeding infants they are legally responsible for to be certified onto the program as Breastfeeding Women.

Edited the name of the peer counselor program training, to include the current WIC breastfeeding campaign. Moved information on food packages to Policies 3.01 and 3.01A.

Maryland WIC Staff Roles in Breastfeeding Promotion and Support

The State WIC Director - Articulates the Vision

- Articulates the vision of breastfeeding in WIC to staff at all levels
- Empowers staff through training and policies and procedures that support the vision
- Allocates funding and resources for breastfeeding promotion and support

The State WIC Breastfeeding Coordinator – State WIC Peer Counselor Program Coordinator-- Implements the Vision

- Coordinates State breastfeeding efforts
- Provides breastfeeding training and support, technical assistance and consultation to State and local staff and participants as necessary
- Identifies breastfeeding promotion methods for local agencies
- Develops State breastfeeding standards
- Monitors State breastfeeding rates and local agency activities
- Evaluates State breastfeeding activities
- Coordinates with other agencies for breastfeeding promotion and support

The Local Agency Coordinator - Sets the Tone

- Supports breastfeeding activities
- Maintains a breastfeeding-friendly clinic
- Allocates funding and resources for breastfeeding promotion and support

The Local Agency Breastfeeding Coordinator - Mentors Staff and Coordinates Activities

- Oversees planning, implementation, evaluation, and training of breastfeeding activities
- Keeps current with breastfeeding knowledge
- Identifies, coordinates and collaborates with community breastfeeding resources
- Monitors local breastfeeding rates

WIC Certifier (CPA/CPPA) - Gives Appropriate Advice

- Conducts a complete WIC breastfeeding assessment using participant-centered principles and techniques
- Provides appropriate education, assistance, referrals

• Provides appropriate food package to mothers and infants to encourage exclusive breastfeeding and, when exclusive breastfeeding is not possible, breastfeeding with minimal supplementation

WIC Breastfeeding Peer Counselor - Gives Mother-to-Mother Support

- Serve as a model for breastfeeding behaviors
- Scope of practice is normal breastfeeding issues
- Supplements the WIC breastfeeding team
- Available to mothers outside of the usual clinic hours or environment
- Fills the gap in services after hospital discharge for seamless continuity of care

WIC Staff with Advanced Breastfeeding Training (Designated Breastfeeding Experts (DBEs) including Certifiers, IBCLCs, Breastfeeding Peer Counselor Coordinators) - Provides Hands-On Support and Gives Appropriate Advice

- Conducts complete breastfeeding assessments using participant-centered principles and techniques
- Provides appropriate education, technical assistance, and takes referrals
- Gives hands-on support as needed

WIC Support Staff Answering the Phone and Greeting Participant - Provides Front Line Support

- Uses breastfeeding-friendly language
- Knows agency's breastfeeding policies
- Makes appropriate appointments and referrals for breastfeeding mothers for support and follow-up

Adapted from USDA Breastfeeding Guidance, Attachment 3: WIC Staff Roles in Breastfeeding Promotion and Support (6/2009)

Assigning Food Packages to Breastfeeding Dyads

Amount of Breastfeeding	Cate	gory	Amount of Formula during 1 st month of life	Food Package	
	Baby	Mother		Baby	Mother
Exclusive	IBE	BE	None	IBE	BE
Mostly	IBP	BP	None	IBE 1 st month of life IBP Mostly* subsequent pkg when baby >4 wks old	BE 1 st month of life PG/BPM subsequent pkg when baby > 4 wks old
Mostly	IBP	BP	1 can (reconstituting to ≤ 104 oz.) for medical reason**	IBP Mostly*	PG/BPM
Some	IBP	BP	Tailored Amount	IFF (IBP Some)*	WPP/BPS

Table 1. Breastfeeding Food Packages – Infants Age Birth through 3 Months

The Maryland WIC Program strongly endorses exclusive breastfeeding as the optimal method of infant feeding unless medically contraindicated. In order to facilitate exclusive breastfeeding, it is recommended as "**best practice**" for local agencies to follow up with all breastfeeding participants (exclusive, mostly, and some) during the first month of life to assess how well breastfeeding is going, provide breastfeeding support and adjust food packages for mother and baby as appropriate.

*Formula supplement shall be tailored to the least amount needed and not routinely set at the maximum. It should be limited to 1 can (reconstituting to ≤ 104 oz) if provided in the first month for a medical reason.

**Medical reasons that may justify issuance of 1 can of formula during 1st month of life with CPA approval

- Mother has underdeveloped glandular breast tissue or breast surgery with incisions near the nipple
- Premature infant receiving breast milk mixed with formula powder to increase calories
- Infant with inborn error of metabolism requiring a limitation in the daily amount of breastfeeding refer to Policy and Procedure 3.06: Medicaid Payment for Exempt ("Special") Infant Formula and Medical Foods

- Infant with weak or ineffective suck
- Infant with difficulty latching onto the breast
- Infant with Down syndrome or other neurological disorder that affects breastfeeding
- Infant with cleft lip/palate or other congenital condition that affects breastfeeding

	Amount of Breastfeeding		Category	Food Package	
		Baby	Mother	Baby	Mother
Baby 1	Exclusive	IBE	BE	IBE	BEM**
Baby 2	Exclusive	IBE		IBE	
Baby 1	Exclusive	IBE	BE	IBE	BE
Baby 2	Mostly	IBP		IBP Mostly***	
Baby 1	Exclusive	IBE	BE	IBE	BE
Baby 2	Some	IBP		IFF/IBP Some	
Baby 1	Mostly	IBP	BP	IBP Mostly***	BE
Baby 2	Mostly	IBP		IBP Mostly***	
Baby 1	Mostly	IBP	BP	IBP Mostly***	PG/BPM
Baby 2	Some	IBP		IFF/IBP Some	
Baby 1	Some	IBP	BP	IFF/IBP Some	WPP/BPS
Baby 2	Some	IBP		IFF/IBP Some	

Table 2.	Breastfeeding	Multiple Infants*
----------	---------------	-------------------

*Assumes two infants. There are no regulations addressing the actual number of infants, such as triplets.

** 1.5 times the BE food package

***Partially breastfeeding food package begins at one month postpartum unless medical exception met (see page 1). Refer to Table 1, Breastfeeding Food Packages – Infants Age Birth through 3 Months.

Breastfeeding While Pregnant

Women who are breastfeeding an infant during a subsequent pregnancy may be entitled to get a larger food package. Table 3 shows the food packages that pregnant women may receive if they are breastfeeding during a subsequent pregnancy.

	Cate	gory	Food Package		
Amount of Breastfeeding	Baby	Mother	Baby	Mother	
Exclusive	IBE	PG	IBE	BE	
Mostly	IBP	PG	IBP Mostly	BE	
Some	IBP	PG	IFF/IBP Some	PG	

Table 3. Breastfeeding While Pregnant

MARYLAND DEPARTMENT OF HEALTH WIC PROGRAM POLICY AND PROCEDURE MANUAL

Policy and Procedure Number: 5.10 Effective Date: October 1, 1999 Revised Date: July 31, 2023

SECTION: NUTRITION EDUCATION

SUBJECT: Breastfeeding Precautions and Contraindications

A. Policy

The Maryland WIC Program strongly supports breastfeeding as the normal method of infant feeding and optimal infant nutrition, unless medically contraindicated. Breastfeeding is contraindicated if:

- the mother uses street drugs;
- the mother uses marijuana (even if medically prescribed)
- the mother is taking a medication that is incompatible with breastfeeding;
- the mother has active, untreated tuberculosis.

Certain other medical conditions may also require that the mother not breastfeed, temporarily interrupt breastfeeding, or take precautionary measures prior to or during breastfeeding.

The Centers for Disease Control recommends that mothers living with HIV or AIDS be provided client-centered counseling using evidence-based information, allowing them to participate in shared decision making regarding infant feeding decisions. Use of pasteurized donor human milk from a milk bank or infant formula eliminates the risk of transmitting HIV to the infant postnatally. While the HIV virus passes to infants through breastmilk, achieving and maintaining viral suppression through antiretroviral therapy (ART) decreases the risk of transmission to less than 1%. It is important that breastfeeding parents living with HIV are monitored to assure they maintain suppressed levels.

Breastfeeding parents who acquire the HIV virus during the period when they are lactating are at greater risk for infecting their breastfed infants. Thus, mothers whose partners are living with HIV should be included in the client-centered decision making and information regarding infant feeding and the impact and importance of viral suppression through ART for their partners.

Individuals living with HIV who are not on ART and those who do not have undetectable or suppressed viral loads are encouraged to feed using pasteurized donor human milk from a milk bank, when possible, or infant formula.

Those living with HIV who choose to breastfeed should not be referred to Childrens Protective Services as a result of that decision.

Guidelines related to breastfeeding precautions and contraindications are found in *The Maryland WIC Program Breastfeeding Kardex* This reference provides precautionary guidelines related to topics including cigarettes, caffeine, alcohol, and non-prescription and prescription medication while breastfeeding, as well as contraindications for breastfeeding.

B. Procedure

When promoting breastfeeding, WIC staff shall:

- 1. Provide all prenatal participants with both written (*Guide to a Healthy Pregnancy pamphlet*) and verbal information about breastfeeding contraindications.
- 2. Verbalize the following information to prenatal participants:
 - Breastfeeding is the normal way to feed most babies; however, a mother should not breastfeed if she is using street drugs or marijuana.
 - Breastfeeding parents living with HIV, who are on antiretroviral therapy and maintain undetectable or suppressed viral loads have a less than a 1% risk of passing the virus to their babies through breastfeeding. Using infant formula eliminates the risk.
 - Individuals who are living with HIV and either are not on antiretroviral therapy or do not have suppressed viral loads are encouraged to feed with infant formula.
 - Breastfeeding parents whose partners are living with HIV should be aware of the importance of partners being on antiretroviral therapy and sustaining undetectable or suppressed viral loads.
- 3. Encourage all adult participants who are unaware of their HIV status to be tested.
- 4. Research questions from participants and health care providers regarding the compatibility of breastfeeding while taking specific medications. All CPAs are trained in the use of Hale's *Medications and Mother's Milk* reference. The State Breastfeeding Services staff are available to provide technical assistance, as needed, using reference materials, online sources, and hot-lines specific to medications and lactation. When

possible, staff shall provide written material to the person seeking information.

- 5. Use the 2015 Maryland WIC Program Breastfeeding Kardex as a resource for information related to breastfeeding precautions and contraindications.
- 6. If a participant who continues to use marijuana chooses to breastfeed despite being advised not to do so, staff shall provide her breastfeeding assistance and support after:

a. Advising the participant to speak with her doctor regarding use of marijuana while breastfeeding.

b. Documenting in the management information system that the participant was advised not to breastfeed, made the choice to breastfeed, was provided breastfeeding support, and was advised to speak with her doctor about her decision to breastfeed while continuing to use marijuana.
c. Provide the participant the "Weed to Know" rack card with information about breastfeeding and marijuana. Document in the management information system that this handout was provided.

References:

The Maryland WIC Program Breastfeeding Kardex, Revised 2015.

Medications and Mothers' Milk 2023, by Thomas W. Hale, R.Ph,, PhD and Kaytlin Krutsch, PharmD, MBA, BCPS, © 2023.

CDC: Recommendations for Counseling Mothers With HIV About Feeding Their Infants (February 2, 2023), https://www.cdc.gov/breastfeeding/breastfeeding-specialcircumstances/maternal-or-infant-illnesses/hiv.html

Revisions:10/06 Changed NAWD to NWA to be consistent with current
terminology.10/13 Changed State Breastfeeding Promotion Coordinator
to State Breastfeeding Coordinator.

10/14 Updated name of prenatal handout, *Guide to a Healthy Pregnancy.*

10/15 Updated date of printing of Breastfeeding Kardex to 2015 revision.

11/19 Added marijuana as a contraindication to breastfeeding (rather than having it considered a 'street drug'; Changed statement to verbalize to include breastfeeding as the normal way to feed (rather than best) to be consistent with teaching philosophy; Added State Peer Counselor Program Coordinator as a technical resource people for local agency staff; Added Hale's *Medications and Mothers' Milk* as a reference for this material.

07/21 Added information regarding how to proceed when a participant has been advised not to breastfeed due to use of marijuana yet chooses to breastfeed.

07/23 Removed living with HIV as a contraindication to breastfeeding. Added information consistent with CDC regarding having client-centered conversations about breastfeeding and living with HIV so that participants can make the best decision for their situations. Added that all CPAs are trained in the use of *Medications and Mother's Milk* reference. Updated references and removed Ruth Lawrence (old) reference.

MARYLAND DEPARTMENT OF HEALTH WIC PROGRAM POLICY AND PROCEDURE MANUAL

Policy and Procedure Number: 5.11 Effective Date: October 1, 1999 Revised Date: August 5, 2021

SECTION: NUTRITION EDUCATION

SUBJECT: Provision of Breast Pumps

A. Policy

Breast pumps shall be offered to participants based on established need. They may not be provided to all breastfeeding women or provided solely as an inducement to consider or continue breastfeeding.

Reasons breast pumps may be provided include, but are not limited to, the following:

- 1. to assist with expressing milk when mothers are separated from their infants due to school, work, or maternal/infant illness or hospitalization
- 2. to help relieve recurrent engorgement
- 3. to assist with everting flat or inverted nipples
- 4. to help maintain milk supply while the mother is taking a medication that is incompatible with breastfeeding
- 5. to help build up a mother's milk supply while she is breastfeeding; and
- to assist with severe feeding difficulties such as cleft lip or palate or inability to suck.

WIC administrative and food funds may be used to purchase both manual and electric breast pumps and electric breast pump collection kits. Food funds may not be used to purchase breast pump carrying cases, videos, and similar accessories, although administrative funds may be used for these purchases.

Using food funds, the State Agency will purchase a selection of manual and electric breast pumps which shall be ordered by local agencies through the Maryland WIC Distribution Center. To minimize storage requirements and the

potential for damage or theft, breast pump purchases meant to be stored at local agencies shall not exceed the amount that the agency projects it will provide to participants during a 90-day period.

B. Procedure

1. Local agencies shall consider the following factors in determining which breast pump to provide to a participant:

<u>Manual breast pumps</u>: A manual pump is appropriate for lactating women who need to use a breast pump occasionally. For example, mother may wish to supplement breastfeeding with an occasional bottle. Or she may need relief from engorgement or assistance with getting her infant latched onto the breast. Women who exclusively breastfeed may be given a manual pump when their infants begin taking infant cereal so that breast milk can be expressed and used to prepare the cereal.

<u>A/C Adapter Electric breast pumps</u>: An A/C Adapter Electric breast pump is appropriate for lactating women who need to use it on a more regular basis. For example, a mother may be having difficulty maintaining her milk supply (documented by poor infant weight gain). She may be separated from her infant for periods of at least 4 hours per day, 3 times per week. She may be taking medication that is incompatible with breastfeeding, requiring her to pump and discard her breast milk. Or her infant may be having difficulty obtaining adequate nourishment at the breast (documented by poor weight gain or medical condition). The Hygeia Enjoye breast pump must be returned to the WIC Program by the participant when it is no longer being used, or when requested by the local agency. Lactating women receiving full formula packages for their infants may <u>not</u> receive an electric breast pump from WIC unless they need to temporarily discard expressed milk due to a medication.

<u>Hospital Grade Electric breast pumps</u>: A hospital grade electric breast pump is appropriate for mothers who have an infant in the neonatal intensive care unit, do not yet have a fully established milk supply, have an infant less than four weeks old, or have a new baby who does not have a good latch. These pumps are the most powerful and most expensive of the pumps WIC has to offer. They should be reserved for high-risk infants and, once the issue resolves or improves, these pumps must be returned by the participant to the WIC Program and replaced with A/C Adapter Electric breast pumps as needed. Lactating women receiving full formula packages for their infants may <u>not</u> receive an electric breast pump from WIC unless they need to temporarily discard expressed milk due to a medication. 2. Provision of breast pumps shall conform to the guidelines set forth in USDA policy, as follows, related to the purchase of breastfeeding aids. Participants may be offered breast pumps and breast pump collection kits at no charge provided that the items do not represent a significant cost to the Program. Local agencies, with approval from the State Agency, may use administrative funds to purchase breast pumps beyond that allocated through the State Agency. The per unit purchase price and the quantity of breast pumps purchased and kept on hand at any given time must be reasonable. The amount spent per breast pump should reflect the amount a prudent person would spend considering current market prices. A list of breast pumps approved for local agency purchase is available through discussion with the State Agency Breastfeeding Unit.

3. Local agencies shall designate and insure that staff members who issue breast pumps are trained in the use of the pumps and are able to provide appropriate education to participants. Staff members providing breast pumps shall explain to participants when to use the breast pump, how to use it effectively and safely, and how to clean it. They shall explain where to call for assistance and provide a written phone number. They shall also demonstrate assembly and disassembly and then ask the participant to demonstrate assembly and disassembly of the pump. Staff training may be obtained through the local agency or through attendance at the State Agency's Glow and Grow two-day training.

It is recommended that participants receiving hospital grade electric breast pumps receive consultation from an International Board Certified Lactation Consultant (preferably) or Designated Breastfeeding Expert.

4. Additional nutrition education shall be given and include the following, as appropriate:

- a. Inform the mother of possible nipple confusion if a bottle nipple is introduced before 3-4 weeks of age.
- b. Discuss options for feeding expressed breast milk and review selection of artificial nipples if bottles are chosen.
- c. Discuss proper hygiene, pumping time, and milk storage.
- d. Discuss ways to maximize milk production and volume expressed, including frequent pumping, hands-on pumping, and expressing from one breast while nursing on the other.
- e. Provide handout, *Planning for Breastfeeding When Away from Your Baby*, which includes information on milk storage, breastfeeding and returning to work, and expressing breast milk.

5. Participants shall be given written instructions/literature provided by the product manufacturer, as applicable.

6. Education on the use of breast pumps shall be given directly to the participant using the breast pump. Participants shall sign the Breast Pump Release of Liability form (Attachment 5.11A) prior to receiving manual and Personal Use Electric breast pumps. Participants shall sign the Hospital-Grade Electric Breast Pump Loaner Agreement and Release of Liability Form (Attachment 5.11D) prior to receiving Enjoye, Nurture III, and Hospital-Grade Electric Breast Pumps. Staff shall place the signed form on file at the local WIC agency.

When, due to medical reasons, the user of the pump is unable to come to clinic to be issued a breast pump, her proxy may pick up the pump for her. In these cases, the participant must first sign the appropriate release of liability form (Attachment 5.11 A or 5.11 D) prior to her proxy receiving the pump. The proxy must receive instruction on the pump and also sign the appropriate release of liability form. The WIC staff must follow up with the participant via phone, within two business days, to provide additional instruction and answer any questions.

7. Staff issuing breast pumps shall document each issuance on the breastfeeding screen, BF Support. In addition, the paper breast pump log (Attachment 5.11B) may be used, if desired. Enjoye, Nurture III, and Hospital-Grade Electric Breast Pumps may be signed out on the Electric Breast Pump Tracking Form (Attachment 5.11 C) in addition to the BF Support screen.

8. Hospital-Grade Electric Breast Pumps shall be issued for 1-month increments and must be returned to the WIC Program. Multi-user pumps that are not considered Hospital-Grade Electric should also be returned when no longer needed. If the participant does not return the pump or call to request an extension, staff shall phone the participant to determine if the breast pump can be returned or the lending period should be extended, if applicable. This information shall be documented on the Electric Breast Pump Tracking Form (Attachment 5.11 C) or similar tracking form.

Staff shall place an alert in the participant's management information system record and also make at least three attempts to reach participants by phone (if a participant has a working phone) to retrieve Hospital-Grade Electric and other multi-user breast pumps. These attempts shall be documented in the management information system and, if desired, on the Electric Breast Pump Tracking Form (Attachment 5.11 C), or a similar tracking form. If all phone attempts are unsuccessful, a certified letter shall be sent to the participant, requesting return of the breast pump and explaining potential sanctions. Staff should consider providing monthly WIC benefits to a participant who has an outstanding breast pump, as a way to encourage the participant to return the pump.

9. Staff receiving returned multi-user breast pump motors (AC Adapter Electric, when appropriate, and Hospital-Grade Electric) shall log the pump in on the management information system, and if desired, the Electric Breast Pump Tracking Form (Attachment 5.11 C) or similar tracking form.

10. The outer casing of returned breast pump motors shall be cleaned each time the pump motor is returned and prior to storing, using a 1:10 bleach solution, a Cavicide ® solution, or household disinfectant (e.g. Lysol ®, Clorox ®). A soft cloth should be used to apply the cleaning solution. Staff shall pay particular attention to clean the pivot arm and guide slot for the cylinder holder if loaning the Medela ® Lactina breast pump. The plastic casing should be dried and buffed using a dry, soft cloth or absorbent paper towel. Staff shall also check the pump casing, electric cord, and plug to assure there are no visual defects. Each hospital-grade electric breast pump must be checked at least every six months to assure its satisfactory working condition by connecting the appropriate hook-up kit and using a vacuum gauge to assure pressures of 240 mm Hg at the maximum setting.

Attachments:	5.11A 5.11B 5.11C 5.11D and Release	Breast Pump Release of Liability Breast Pump Log Electric Breast Pump Tracking Form Electric Breast Pump Loaner Agreement of Liability
References:		olicy Memorandum #00-013: <i>Clarification of Breast Pumps as a Food Cost</i> , October 28,
		olicy Memorandum #99-145: <i>Breast Pumps as a</i> August 3, 1999.
		olicy Memorandum #95-18: <i>Providing Breast</i> //C Participants, June 22, 1995.
Revisions:	Added breas through the I Added local issue breast Professional	ved State Agency will distribute breast pumps. st pumps shall be ordered by Local Agencies Maryland WIC Distribution Center. agencies shall designate staff members who pumps. Changed Lactation Education for WIC s conference to Grow and Glow 2 day training. reen name from BF Aids to new screen name

BF Support. Changed similar tracking form to on the BF Support screen.

10/13 Added Appendix 5.11A Spanish Breast Pump Release of Liability.

10/14 Clarified that staff choose between more than a manual and a/c adapter breast pump when issuing pumps. Clarified that documentation of breast pumps, including notes, should always occur in the management information system. Other tracking forms can be used, but must be used in addition to the management information system. Added that hospital-grade electric breast pumps must be tested using a pressure gauge at least every 6 months. Revised Breast Pump Tracking Form (Attachment 5.11 C) to include place to document pressure testing of pumps.

02/19 Adapted to include Hygeia Enjoye breast pumps and require return of all multi-user pumps. Edited attachment 5.11D to be appropriate for all multi-user pumps and indicated with which pumps 5.11A and 5.11D would each be used. Added if applicable to 5.11B.

11/19 Clarified that an electric breast pump can be given to a participant receiving a full food package if the participant needs to temporarily pump and dump due to a medication taken. Added instruction to maximize milk removal as one of the suggested nutrition education topics to discuss.

08/21 Changing breastfeeding women to lactating women; Referring to DBE rather than breastfeeding specialist. Updated 5.11A and 5.11D (English and Spanish) by removing breast tag number and on loan and added by for consistency between the English and Spanish versions. Added Mya Joy Pump to 5.11A.

Maryland WIC Program Breast Pump Release of Liability

DATE:	WIC ID #:	
NAME:	PHONE NUME	BER:
REASON FOR REQUEST	TING BREAST PUMP:	
BABY'S DOB:		
been explained to me and on proper storage of bre under no obligation to use should discontinue its use WIC Program State and I any liability for any loss re breast milk and monitoring I understand that this brea pump or share it with any I have had an opportunity to ask qu and monitoring of the breastfed infa use, operation, and care of the brea unforeseen risks of loss, property lo physical conditions or restrictions w It is my express intent that the relea heirs, assigns, and personal repress Agreement, I understand it, I agree the foregoing written agreement, ha competent; and I have the legal cap	ast pump is being given to me for my sole us one else uestions on the operation, use, and care of the breast pump, ant. I understand all instructions and agree to follow them. I ast pump and I voluntarily assume full responsibility for all kn oss or personal injury, resulting from the use, operation, and which would prohibit my safe carrying, use, or operation of thi ase of liability, indemnification agreement, and waiver contair sentatives. BY SIGNING BELOW, I ACKNOWLEDGE AND R to its terms, and I sign it voluntarily; no oral representations, ave been made; I am at least eighteen (18) years of age or a pacity to enter into this Agreement. This Agreement shall be not operate to waive sovereign immunity or any other immun	are of this breast pump have e also been given information nfant. I understand that I am its use at any time, and that I of Maryland, MDH, Maryland agents, and employees from breast pump or the storage of se. I will not sell this breast as well as proper storage of breast milk am aware of the risks connected with bown and unknown foreseen and care of the breast pump. I have no is breast pump. ned in this agreement shall bind my REPRESENT THAT I have read this statements or inducements, apart from in emancipated minor and fully construed in accordance with the laws
SIGNATURE:	DATE	E:
WITNESS:	DATE	≣:
DATE RETURNED:	STAFF SIGNATURE:	
	This institution is an equal opportunity pro	ovider.
Attachment 5.11A		Page 1 of 1 use when providing e, and Mya Joy Breast Pumps

Liberación de responsabilidad del extractor de leche del Programa WIC de Maryland

	FECHA:	# ID WIC:
	NOMBRE:	NÚMERO DE TELÉFONO:
	DIRECCIÓN:	
	RAZONES PARA SOLIC	ITAR UN EXTRACTOR DE LECHE:
	Fec. de Nac. DEL BEBÉ	
Iniciales:	Confirmo que recibí,	In extractor de leche, del Programa WIC
	recibí las instrucciones p materna de forma adecu usar este extractor, que me provoca molestias. Maryland y a las Agenci responsabilidad por cual	. Me explicaron la operación, uso y cuidado de este extractor de leche y or escrito. También me dieron información sobre cómo guardar la leche ada y monitorear al bebé lactante. Entiendo que no tengo obligación de puedo dejar de usarlo en cualquier momento y que debo dejarlo de usar si Libero al Estado de Maryland, MDH, al Programa WIC del Estado de as Locales, a sus oficiales, sirvientes, agentes y empleados de cualquier quier pérdida en cuanto al uso, operación ó cuidado de este extractor de nto de la leche materna y el monitoreo de un bebé lactante.
	Entiendo que me dieron con nadie este extractor	este extractor de leche para mi uso exclusivo. No venderé ni compartiré de leche.
	apropiado de la leche materna y e Estoy consciente sobre los riesgos responsabilidad sobre todos los ri personales que se den como resu que prohíban que cargue, use ú o Es mi expresa intención que la lib obliguen a mis herederos, persona leí este Acuerdo, lo entiendo, esto declaraciones ó incentivos, aparte emancipado y plenamente capaz	untas sobre la operación, uso y cuidado del extractor de leche, así como sobre el almacenamiento monitoreo del bebé lactante. Entiendo todas las instrucciones y estoy de acuerdo con seguirlas. Igados al uso, operación y cuidado del extractor de leche y voluntariamente asumo plena segos conocidos y no conocidos, previstos o no previstos por pérdida, pérdida de propiedad o daños tado del uso, operación y cuidado del extractor de leche. No tengo condiciones físicas o restricciones pere este extractor de leche de forma segura. Pración de responsabilidad, el acuerdo de indemnización y la exención contenida en este acuerdo is asignadas y representantes personales. AL FIRMAR ABAJO, RECONOZCO Y GARANTIZO QUE y de acuerdo con sus términos y lo firmo voluntariamente; no se hicieron representaciones orales, del precedente acuerdo escrito; Tengo al menos dieciocho (18) años de edad ó soy menor y tengo capacidad legal para entrar en este Acuerdo. Este Acuerdo se interpretará de acuerdo con las opera para eximir la inmunidad soberana o cualquier otra inmunidad en poder del Estado, MDH ó el y land y las Agencias Locales.
	FIRMA:	FECHA:
	TESTIGO:	FECHA:
	FECHA DE REGRESO:	FIRMA DEL PERSONAL:
		Este proveedor brinda igualdad de oportunidades.
	Attachment 5.11A	08/05/2021 Pagina 1 de 1

Uso para cuando se provéen Extractores de leche Harmony y Pump In Style y Mya Joy

Local Agency:

Clinic:

	BREAST PUMP LOG									
Staff Initials	Date	Participant Name and Phone Number	Age of Infant	Type of Pump Given	Reason for Issuance	Pumping # times per day	Frequency # days per wk	Date(s) Filters Given, if applicable	Date Pumping Stopped	Duration of Pumping

Breast Pump Tracking Form

Local Agency: _____

Breast Pump Type and Serial Number	Participant's Name	Participant's Phone Number	Participant's WIC ID Number	Date Loaned	Dates Tracked	Date Returned	Date Cleaned	Staff Initials
							Pressure tested? Yes No	
							Pressure tested? Yes No	
							Pressure tested? Yes No	
							Pressure tested? Yes No	
							Pressure tested? Yes No	
							Pressure tested? Yes No	
							Pressure tested? Yes No	
							Pressure tested? Yes No	
							Pressure tested? Yes No	

Maryland WIC Program Electric Breast Pump Loaner Agreement and Release of Liability

NAME: PHONE NUMBER: ADDRESS:		WIC ID #:	DATE:
REASON FOR REQUESTING BREAST PUMP: BABY'S DOB:		PHONE NUMBER:	NAME:
BABY'S DOB: I acknowledge that I have received, a breast pump, from			ADDRESS:
I acknowledge that I have received, a breast pump, from		QUESTING BREAST PUMP:	REASON FOR
			BABY'S DOB:
return this pump to the WIC Program by I understand that if I do not return this breast pump, I may be liable for the cost of the breast pump. I understand that if I damage this pump beyond normal wear and tear I may be responsible for the cost of repairs. I have had an opportunity to ask questions on the operation, use, and care of the breast pump, as well as proper storage of breast and monitoring of the breastfed infant. I understand all instructions and agree to follow them. I am aware of the risks connected we use, operation, and care of the breast pump and I voluntarily assume full responsibility for all known and unknown foreseen and unforeseen risks of loss, property loss or personal injury, resulting from the use, operation, and care of the breast pump. I have ne physical conditions or restrictions which would prohibit my safe carrying, use, or operation of this breast pump. I have ne physical conditions or restrictions which would prohibit my safe carrying, use, or operation of this breast pump. I have ne physical conditions or restrictions which would prohibit my safe carrying, use, or operation of this breast pump. I have ne physical conditions or restrictions which would prohibit my safe carrying, use, or operation of this breast pump. I have ne physical conditions or restrictions which would prohibit my safe carrying, use, or operation of this breast pump. I have ne physical conditions or restrictions which would prohibit my safe carrying, use, or operation of this breast pump. I have ne physical conditions or restrictions which would prohibit my safe carrying, use, or operation, and care of the breast pump. I have ne physical conditions or restrictions which would prohibit my safe carrying, use, or operation, and care of the breast pump. I have ne physical conditions or restrictions which would prohibit my safe carrying, use, or operation, and care of the breast pump. I have ne physical conditions or restrictions which would prohibit my care contained in this agreement sha	this breast pump have been given information I understand that I am e at any time, and that I aryland, MDH, Maryland ts, and employees from	WIC Program. The operation, use, and care of this ne and I have received written instructions. I have also bee of breast milk and monitoring of the breastfed infant. I un to use this breast pump, that I may discontinue its use at its use if it causes discomfort. I release the State of Maryla e and Local Agencies and their officers, servants, agents, a loss regarding the use, operation, or care of this breast pur	been explained on proper stor under no oblig should discont WIC Program any liability for
and monitoring of the breastfed infant. I understand all instructions and agree to follow them. I am aware of the risks connected w use, operation, and care of the breast pump and I voluntarily assume full responsibility for all known and unknown foreseen and unforeseen risks of loss, property loss or personal injury, resulting from the use, operation, and care of the breast pump. I have ne physical conditions or restrictions which would prohibit my safe carrying, use, or operation of this breast pump. It is my express intent that the release of liability, indemnification agreement, and waiver contained in this agreement shall bind my heirs, assigns, and personal representatives. BY SIGNING BELOW, I ACKNOWLEDGE AND REPRESENT THAT I have read this Agreement, I understand it, I agree to its terms, and I sign it voluntarily; no oral representations, statements or inducements, apart the foregoing written agreement, have been made; I am at least eighteen (18) years of age or an emancipated minor and fully competent; and I have the legal capacity to enter into this Agreement. This Agreement shall be construed in accordance with the of the State of Maryland and does not operate to waive sovereign immunity or any other immunity held by the State, MDH, or the Maryland WIC Program State and Local Agencies.	ble for the cost of this	the WIC Program by stand that if I do not return this breast pump, I may be liable erstand that if I damage this pump beyond normal wear and	return this pum I un breast pump.
SIGNATURE: DATE:	re of the risks connected with I unknown foreseen and he breast pump. I have no pump. is agreement shall bind my ENT THAT I have read this ents or inducements, apart from cipated minor and fully ed in accordance with the laws	stfed infant. I understand all instructions and agree to follow them. I am aware of the breast pump and I voluntarily assume full responsibility for all known and unkr operty loss or personal injury, resulting from the use, operation, and care of the br ictions which would prohibit my safe carrying, use, or operation of this breast pump the release of liability, indemnification agreement, and waiver contained in this agr al representatives. BY SIGNING BELOW, I ACKNOWLEDGE AND REPRESENT I agree to its terms, and I sign it voluntarily; no oral representations, statements of ment, have been made; I am at least eighteen (18) years of age or an emancipate legal capacity to enter into this Agreement. This Agreement shall be construed in d does not operate to waive sovereign immunity or any other immunity held by the	and monitoring of the use, operation, and unforeseen risks of I physical conditions of It is my express inter heirs, assigns, and p Agreement, I unders the foregoing written competent; and I har of the State of Maryl
		DATE:	SIGNATURE:
WITNESS: DATE:		DATE:	WITNESS:
DATE RETURNED:STAFF SIGNATURE:		STAFF SIGNATURE:	

Extractor eléctrico de leche del Programa WIC de Maryland Contrato de préstamo y Liberación de Responsabilidad

	FECHA:	# ID WIC:	
	NOMBRE:	NÚMERO DE TELÉFONO:	
	DIRECCIÓN:		
	RAZONES PARA SOLICIT	AR UN EXTRACTOR DE LECHE:	
	Fec. de Nac. DEL BEBÉ: _		
Iniciales:	Confirmo que regibí un	ovtractor do Jocho dol Drogr	
	recibí las instrucciones por de forma adecuada y moni extractor, que puedo dejal provoca molestias. Libero a y a las agencias locales responsabilidad por cualqu	extractor de leche, del Progr Me explicaron la operación, uso y cuidado de este extractor r escrito. También me dieron información sobre cómo guarda torear al bebé lactante. Entiendo que no tengo obligación de r de usarlo en cualquier momento y que debo dejarlo de u al Estado de Maryland, MDH, al Programa WIC del Estado de s, a sus oficiales, sirvientes, agentes y empleados de ier pérdida en cuando al uso, operación ó cuidado de este e o de la leche materna y el monitoreo de un bebé lactante.	ar la leche e usar este usar si me e Maryland cualquier
Iniciales:	Entiendo que este extracto	r de leche es propiedad del Programa WIC del Estado de Mai	ryland.
	Estoy de acuerdo en regres	sar este extractor al Programa WIC	
	responsabilidad del costo d	ntiendo que, si no regreso este extractor, puedo incurrir en la lel mismo. Entiendo que si este extractor se daña más que el lble del costo de las reparaciones.	uso
	apropiado de la leche materna y el m Estoy consciente sobre los riesgos lig responsabilidad sobre todos los riesg personales que se den como resultad que prohíban que cargue, use ú oper Es mi expresa intención que la exenc obliguen a mis herederos, personas a leí este Acuerdo, lo entiendo, estoy d declaraciones ó incentivos, aparte de emancipado y plenamente capaz y te	tas sobre la operación, uso y cuidado del extractor de leche, así como sobre el almar onitoreo del bebé lactante. Entiendo todas las instrucciones y estoy de acuerdo con lados al uso, operación y cuidado del extractor de leche y voluntariamente asumo ple os conocidos y no conocidos, previstos o no previstos por pérdida, pérdida de propie lo del uso, operación y cuidado del extractor de leche. No tengo condiciones físicas e este extractor de leche de forma segura. ión de responsabilidad, el acuerdo de indemnización y la exención contenida en este asignadas y representantes personales. AL FIRMAR ABAJO, RECONOZCO Y GAR/ e acuerdo con sus términos y lo firmo voluntariamente; no se hicieron representacion l precedente acuerdo escrito; tengo al menos dieciocho (18) años de edad o soy me ngo capacidad legal para entrar en este Acuerdo. Este Acuerdo se interpretará de a iera para eximir la inmunidad soberana ó cualquier otra inmunidad en poder del Esta nd y las agencias locales.	seguirlas. ena edad ó daños ó restricciones e acuerdo ANTIZO QUE nes orales, nor cuerdo con las
	FIRMA:	FECHA:	
	TESTIGO:	FECHA:	
	FECHA DE REGRESO:	FIRMA DEL PERSONAL:	
		Este proveedor brinda igualdad de oportunidades.	
	Attachment 5.11D	08/05/2021 Pág Uso para cuando se proveen extractores de leche m Elite, Lactina, Nurture I	

MARYLAND DEPARTMENT OF HEALTH WIC PROGRAM POLICY AND PROCEDURE MANUAL

Policy and Procedure Number: 5.12 Effective Date: October 1, 1999 Revised Date: October 1, 2014

SECTION: NUTRITION EDUCATION

SUBJECT: Provision of Breastfeeding Aids (Excluding Breast Pumps)

A. Policy

WIC funds may be used to purchase aids which directly support the initiation or continuation of breastfeeding. Breastfeeding aids may not be provided to participants solely as an inducement to consider or continue breastfeeding. Breastfeeding aids should be offered to participants based on established need.

Examples of breastfeeding aids which directly support the initiation or continuation of breastfeeding are breast pumps (see Policy and Procedure 5.11), breast shells, nipple shields, nursing bras, nursing pads, and alternative feeding devices. Examples of aids that do not directly support the initiation and continuation of breastfeeding, and cannot be purchased with WIC funds, are topical creams, ointments, medicinals, foot stools, and nursing blouses.

B. Procedure

1. Local agencies shall insure that staff members who give out breastfeeding aids are trained in their appropriate use and are able to effectively educate participants on the proper use of the breastfeeding aids. Staff who provide nursing supplementers, breast shells, and/or nipple shields to participants shall be IBCLC certified or have completed Grow and Glow Part 2 and have written approval from the State WIC Agency Breastfeeding Unit.

2. Staff members providing breastfeeding aids shall explain to participants when to use the breastfeeding aid provided (see Attachment 5.12B), how to use it, and how to clean it. Safe use of the breastfeeding aid shall be emphasized. Staff members shall explain where to call for assistance and provide a written phone number. They shall also demonstrate assembly and disassembly of breast shells, and alternative feeding devices. Participants receiving a nursing supplementer shall view the videotape that explains how to use this device.

3. Participants shall be given instructions provided by the product manufacturer and nutrition education and handout literature, as applicable (see the Breastfeeding Kardex and Attachment 5.12B).

4. Staff issuing breastfeeding aids shall document each issuance under BF Aids on the BF Support breastfeeding screen.

5. Participants shall sign the Breastfeeding Aid Release of Liability form (Attachment 5.12A) prior to receiving nursing supplementers and breast shells. Staff shall place the signed form on file at the local WIC agency.

6. All participants receiving alternative feeding devices shall receive follow-up to determine progress within two working days.

7. Staff shall recommend that participants inform the infant's health care provider of their use of a nursing supplementer and/or nipple shields, and the mother's health care provider of her use of breast shells.

Attachments:

- 5.12A Breastfeeding Aid Release of Liability
- 5.12B Guidelines for Issuing Breastfeeding Aids

Revisions:

- 10/2010 Changed Lactation Education for WIC Professionals conference to advanced lactation training as scheduled by the State Agency. Changed breastfeeding screen BF Aids to BF Support.
- 10/2011 Added, 'with WIC funds,' on page 1 A, second paragraph. Added, 'under BF Aids on the BF Support breastfeeding screen,' on page 2 number 4.
- 10/2014 Added nipple shields as an approved breastfeeding aid. Added staff providing nipple shields, breast shells, or nursing supplementers must be IBCLC certified or have State Agency written approval. Changed advanced lactation training to Grow and Glow Part 2. Revised Attachment 5.12 B to include recommendations for use of and nutrition education with nipple shields.

BREASTFEEDING AID RELEASE OF LIABILITY

DATE:	WIC ID #:
NAME:	
ADDRESS:	
PHONE NUMBER:	BABY'S DOB:
REASON BREASTFEEDING AID PROVIDE	:D:
I acknowledge that I have received	
I acknowledge that I have received from the also been given information on monitoring or	WIC Program for my sole use. I have
also been given information on monitoring o	f the breastfed baby and have been
instructed to inform my doctor or the baby's	doctor
□ prior to	
□ that I am	
using this product. I have been informed that or problems regarding the use of this product	
use this product, that I may discontinue its use	
use if it causes discomfort. I release the WIC	
of this product.	5 , , , 5 , 5 ,
SIGNATURE:	
WITNESS:	

Attachment 5.12A

Guidelines for Issuing Breastfeeding Aids

Breast Shells

Breast shells may be provided for the following reasons:

- To gently apply pressure to help evert flat or inverted nipples during pregnancy or lactation. (Use the ring with the smaller opening for this purpose.) Note: Participants at high risk for premature labor should not be given breast shells.
- 2. To promote healing of sore nipples by creating room for air circulation around and preventing friction against the nipple. (Use the ring with the larger opening for this purpose.)

Suggestions for Nutrition Education:

- 1. Do not wear at night.
- 2. Wear with the air holes on the upper half of the shell so that milk leakage does not soil clothing. Any milk that is collected in the breast shells should be emptied frequently and discarded.
- 3. Caution mother against wearing a tight bra to minimize the possibility of milk building up in the milk ducts.
- 4. Prenatally, do not begin use until at least 35 weeks gestation. Initially wear for limited periods of time (approximately 20 minutes, several times per day) and gradually build up to wearing all day.
- 5. During the postpartum period, wear between feedings when not sleeping.
- 6. Provide handouts on positioning and latch-on if nipples are sore.
- 7. Provide instruction literature that comes with breast shells.

Nursing Pads

Nursing pads may be provided to mothers who:

- 1. Experience leakage of breast milk.
- 2. Complain of soiled clothing which may result from leakage of breast milk.

Suggestions for Nutrition Education:

- 1. Remove and replace nursing pads when they become damp.
- 2. Nursing pads can be combined (i.e. worn two at a time) to provide additional protection for mothers who experience larger amounts of leakage.
- 3. Review laundering directions.

Alternative Feeding Devices

This group includes, but is not limited to, cups, orthodontic syringes, and nursing supplementers. These devices may be useful in the following situations:

- 1. To feed expressed breast milk or infant formula to a breastfed infant in a way which prevents nipple confusion which could result from use of artificial nipples.
- 2. To feed additional breast milk or infant formula when caloric needs are high (e.g., cardiac conditions, preterm babies).
- 3. To feed additional breast milk or infant formula when an infant has a poor or uncoordinated suck and, as a result, does not take in enough on his own (e.g., a baby with Down's Syndrome, hypo- or hypertonicity, neurological impairment, nipple confusion, cleft lip or palate).
- 4. To supplement an infant when maternal milk production is not adequate (e.g., mothers who have had breast surgery, adoptive nursing, relactation, too little functional breast tissue to support full milk supply).

Suggestions for Nutrition Education:

- 1. Demonstrate how to use the feeding device provided, using doll or baby.
- 2. Show mother a video for the device being used, if available. Consider lending the video to mother for reference when at home.
- 3. Explain and demonstrate how to tape nursing supplementer on mother. Have mother return the demonstration.
- 4. Provide manufacturer's literature for the feeding device.

Nipple Shields

Nipple shields may be provided for the following reasons, to mothers when all other techniques and methods have been tried and proven ineffective. They should be used with caution, careful monitoring and ongoing assessment of maternal milk supply and infant weight gain. It is important, when providing nipple shields, that the IBCLC demonstrate how they are to be used, giving careful attention to baby's correct latch.

- 1. To assist with infants having difficulty latching on.
- 2. To facilitate improved latch when the mother has an inverted nipple.

Suggestions for Nutrition Education:

- 1. Advise the mother that nipple shield use is temporary.
- 2. Advise that long-term use of a nipple shield could result in lower milk supply and inadequate weight gain for the baby.
- 3. Invert the base of the nipple shield and demonstrate how the mother should put it on. Have the mother provide a return demonstration.
- 4. Schedule a follow-up appointment for continued monitoring.
- 5. If appropriate at this time, discuss ways to remove the nipple shield, after initial let-down.
- 6. Discuss proper cleaning of the nipple shield.

MARYLAND DEPARTMENT OF HEALTH WIC PROGRAM POLICY AND PROCEDURE MANUAL

Policy and Procedure Number: 5.13 Effective Date: October 1, 2004 Revised Date: November 18, 2019

SECTION: NUTRITION EDUCATION

SUBJECT: Breastfeeding Peer Counseling Programs

A. Policy

Combining peer counseling with the on-going breastfeeding promotion efforts in the Maryland WIC Program has the potential to positively impact breastfeeding rates among Maryland WIC participants. Peer counseling has been a significant factor in improving breastfeeding initiation and duration rates among women in a variety of settings, including low income and WIC populations representing diverse cultural backgrounds and geographical locations (Best Start Social Marketing, Inc. research findings). One of the prime factors that has been attributed to this success is the ability of peer counselors to provide ongoing support and practical suggestions for breastfeeding that are modeled in their own life experiences.

It is reported in the literature that women who feel overwhelmed with the various competing demands of motherhood believe breastfeeding is too great a challenge. However, having a peer counselor available for discussion and advice can make breastfeeding less intimidating and more attainable. Mothers who have benefited from peer support report improved confidence in their ability to breastfeed (Best Start Social Marketing, Inc. research findings).

The Maryland WIC Program defines a breastfeeding peer counselor as a paraprofessional peer with personal, successful breastfeeding experience who wants to help other mothers enjoy a positive and successful experience with breastfeeding. Ideally the peer counselor is a current or former WIC participant who shares the same ethnicity, age, language, and cultural background as the women she is counseling. The peer counselor must satisfactorily complete the peer counselor training and identify with and relate well to WIC participants.

Peer counselors within the Maryland WIC Program will be trained using a State Agency approved protocol, and function following consistent documentation standards (defined in the Peer Counselor Management Materials [PCMM]). Local agencies will be expected to recruit and supervise peer counselors. Peer counselors will be compensated for their work through the local agency's pay scale. Peer counselors are not health care professionals. They work as members of a team that may include lactation consultants, WIC Designated Breastfeeding Experts (DBEs), breastfeeding specialists, nutritionists, nurses, WIC Competent Professional Authorities (CPAs), WIC Competent Paraprofessional Authorities (CPPAs), and Local and State Agency Breastfeeding Coordinators. They work under the guidance and direct supervision of the Local Agency Peer Counselor Coordinator and with additional technical support of the State Agency Peer Counselor Program Coordinator.

B. Procedure

- Each local agency with a peer counselor program will designate a Peer Counselor Coordinator. The Local Agency Peer Counselor Coordinator must be a DBE, meet the qualifications outlined in the Local Agency Peer Counselor Coordinator job description (see PCMM), and be provided designated time to administer and supervise the peer counseling program.
- 2. Local agencies will recruit and hire peer counselors. Job descriptions developed by the State Agency and documented in the PCMM will be used as the basis for peer counselor job functions.
- 3. Peer counselors will complete the Maryland WIC Peer Counselor Training Program prior to independent contact with WIC participants. The State Agency will assist with training local agency peer counselors.
- 4. Peer counselors will directly counsel WIC participants about normal breastfeeding issues. Peer counselors will follow protocols, outlined in the PCMM, provided to them during the Maryland WIC Peer Counselor Training Program (with updates provided by the State and Local Agency Peer Counselor Coordinators) to determine frequency of contact with participants and issues to be discussed for specific concerns.
- 5. Peer counselors will document using the Maryland WIC Program WOW system following the contact guidelines in Attachment 5.13A and document the amount of breastfeeding at each contact (even if same as previous contact) or, when not available, using a paper documentation form (Attachment 5.13C). Peer counselors will follow documentation procedures outlined in the PCMM provided to them during the Maryland WIC Peer Counselor Training Program.
- 6. Peer Counselors in dual roles as CPPAs will not be determining eligibility when performing peer counselor duties. Peer counselors require designated time outside the certification appointment to perform their peer counseling duties.

Permission to work as a CPPA and peer counselor will be granted in limited circumstances. The local agency will contact the State Breastfeeding Coordinator and State Breastfeeding Peer Counselor Program Coordinator, who will make

the determination with the approval of the State Nutrition and Breastfeeding Unit Chief, State WIC Director and FNS Regional Office.

- 7. Peer counselors may be expected to work outside of the local agency WIC clinic or business hours.
- 8. Local agencies are strongly encouraged to partner with community resources to extend breastfeeding support beyond the WIC clinic. For example, a local agency might have peer counselors facilitating breastfeeding support groups in a local hospital or physician office setting. Peer counselor programs should also network with community lactation consultants.
- 9. A State Agency Peer Counselor Program Coordinator will be designated to support and guide local agency peer counselor programs. This position will not be responsible for direct supervision of peer counselors and will not replace the local agency Peer Counselor Coordinator.
- 10. Statewide Peer Counselor Meetings will be held 2 times per year. Peer Counselor Coordinator and Peer Counselor attendance at these meetings is required. Two additional meetings for Peer Counselor Coordinators will be held each year, usually by conference call. Peer Counselor Coordinator attendance is required at these meetings.

Attachments: 5.13 A WIC Breastfeeding Peer Counselor Referral Form

- 5.13 B Breastfeeding Peer Counselor Confidentiality Statement
 - 5.13 C Breastfeeding Peer Counselor Contact Form
- References: Maryland WIC Program Peer Counselor Management Materials
- Revisions: 10/08 Added that Peer Counselor Coordinator attendance is required at statewide Peer Counselor Meetings.

10/10 Changed State Agency Peer Counselor Program Coordinator to State Agency Peer Counselor Program Manager. Added reference to paper documentation form Attachment 5.13C. Changed Statewide Peer Counselor Meetings will be held 1 - 2 times per year to 2 times per year.

10/12 Revised Attachment 5.13A Peer Counselor Referral and Information Release and Attachment 5.13C Breastfeeding Peer Counselor Contact Form.

10/13 Revised Attachment 5.13A Peer Counselor Referral and

Information Release (English and Spanish).

10/14 Added following the contact guidelines in Attachment 5.13A and document amount of breastfeeding at each contact (even if same as previous contact) to Procedure 5.

04/15 Revised Attachment 5.13A Peer Counselor Referral and Information Release (English and Spanish).

10/15 Changed Peer Counselor/Peer Counselor Coordinator Meetings held twice per year and added that Peer Counselor Coordinator Meetings held an additional two times per year. Changed name of statewide position to Peer Counselor Coordinator.

02/19 Added Designated Breastfeeding Expert title. Updated 5.13A to align with USDA contact guidelines.

04/19 Added clarification on duties performed by a breastfeeding peer counselor who also works as a CPPA and approval process.

11/19 Added that the PC Coordinator shall be a DBE. Clarified that PCs will receive revisions to PC Protocols that they follow from the State Peer Counselor Program Coordinator and their Local Agency Peer Counselor Coordinator.

FOR OFFICE USE ONLY	EDD:	ADD:	
Date of Certification:			Once a year until
Date Referral Received:	Weekly prior to EDD:	1 week after	weaned
2 months pregnant	4 weeks prior	2 weeks after	1 year
3 months pregnant	3 weeks prior	3 weeks after	2 years
4 months pregnant	2 weeks prior	4 weeks after	3 years
		1-2 weeks before	
5 months pregnant	1 week prior	returning to work/school	4 years
6 months pregnant	Around EDD	6 weeks	
7 months pregnant	2-3 days after delivery	3 months	
8 months pregnant	5-6 days after delivery	6 months	
		9 months	

Attachment 5.13A



WIC Breastfeeding Peer Counselor Referral and Information Release

Name:		ID#:		Age:	
Phone Number	:	Best time to contact:	Pre-	ferred Language:	
	: 🗆 Asian 🛛 Blaicity: Hispanic or Latin	ack or African American o?□ Yes □ No	□ White	□ Other:	
Maternity Care	Physician:		Hospi	tal:	
Due Date:	First Baby?	□ Yes □ No Pregna	int with multip	tal: les:	
How many chi Are you curren How long did	ldren have you breastfe tly nursing another chil	d? □ Yes □ No er children?			
Who supports what are your	your decision to breastf plans for returning to w	Extremely interested eed? ork or school?		interested Not sure	
Do you:	 currently drink beer take any medicines? 	$P \square No \square Yes Name of American America$	bhol? \Box No \Box f medication?	Yes How many per day?	_
Delivery Dat Baby's name Baby's name Multiples: □	I Yes ∐ No C-s	eeks of Gestation: Birt Gender: Birt Gender: Birt ection: □ Yes □ No	Premature:	ctor: □ Yes □ No paby as they provide breastfeeding inform	mation or
supplies.			-		

- □ I agree to receiving text messages from the WIC breastfeeding support staff and am aware that I can stop receiving text messages at any time by notifying the Maryland WIC Program.
- I give permission, on behalf of my baby, and myself to release the information, weights, and medical conditions contained on this form to the WIC staff, the breastfeeding support staff at the hospital where I receive services, my baby's pediatrician(s), and my physician(s).

Signature: _

Printed Name: _____

_Date:____

SÓLO PARA USO OFICIAL:	Fecha probable:	Fecha real:	
Fecha de certificación: Fecha en que se recibió la referencia:	Semanal previo a fecha probable:	1 semana después	Una vez al año hasta el destete
2 meses de embarazo	4 semanas previas	2 semana después	1 año
3 meses de embarazo	3 semanas previas	3 semana después	2 años
4 meses de embarazo	2 semanas previas	4 semana después	3 años
5 meses de embarazo	1 semana previa	1-2 semanas antes de regresar a trabajar o a la escuela	4 años
6 meses de embarazo	Alrededor de la fecha probable	6 semanas	
7 meses de embarazo	2-3 días después del nacimiento	3 meses	
8 meses de embarazo	5-6 días después del nacimiento	6 meses	
		9 meses	

Attachment 5.13A



Referencia a una Consejera de Lactancia de WIC y Liberación de Información

Nombre:	#ID:		E	Edad:
Número de teléfono:	_ Mejor hora para conta	ctarla:	Idiom	a preferido:
Raza de la madre: □ Asiática □ Negra Origen étnico de la madre: ¿Hispana o lat		□ Blanca	□ Otro:	
Médico de atención de maternidad:				
Fecha prevista: ¿Primer	bebé? \Box Sí \Box No	Embarazo múlti	iple: 🗆 Sí 🗆] No
Cuéntenos sobre su experiencia con la lac	tancia.			
¿A cuántos niños le ha dado pecho?				
¿Le está dando pecho a otro niño en este				
¿Durante cuánto tiempo le dió pecho a su				
Díganos por qué le dejó de dar pecho a es	os niños:			
¿Cómo se siente de darle pecho a este bet	né?			
\Box Definitivamente lo haré \Box E				
¿Quién apoya su decisión de dar pecho?				
¿Cuáles son sus planes para regresar a tra	5			
Tiene otras preocupaciones o problemas:				
Usted: ≻¿fuma cigarrillos? □ N	Jo. □ Sí :Cuántos al día	9		
\sim believe the constant of t	e		ntas al día?	
0		0		
Si su bebé ya nació por favor conteste lo		6 1	r	
Fecha de nacimiento:		Pedia	atra:	
Nombre del bebé:				
Nombre del bebé:				
Múltiples: \Box Sí \Box No Cesárea: \Box Sí	\Box No Prematuro: \Box S	Sí 🗆 No		
Después de obtener permiso, el personal de apo	yo de WIC podría tocarla a	usted y/o a su be	ebé cuando est	án proporcionando información o
suministros de lactancia.				

- Acepto recibir mensajes de texto del personal de apoyo de WIC y sé que puedo dejar de recibir los mensajes de texto en cualquier momento al notificar al Programa WIC de Maryland.
- Doy permiso, en nombre de mi bebé y mío, para que se libere la información, los pesos y las condiciones médicas contenidas en esta forma al personal de WIC, al personal de apoyo a la lactancia en el hospital donde recibió los servicios, al pediatra de mi bebé y a mi médico(s).

_____Nombre en letra de molde: ______ Fecha:_____

Maryland WIC Program

Breastfeeding Peer Counselor Program

Confidentiality Statement

Trust and confidence are needed for a successful program. This trust must be on all levels...between supervisors and peer counselors, between peer counselors and colleagues, and between peer counselors and clients.

WIC Participants share personal information in order to be served by WIC. This includes medical, financial, and personal information. At the same time, clients have the right to know that the information they give to the program will be kept confidential to the fullest extent allowed by law. It is our responsibility to respect their privacy and not discuss client information.

Discussing confidential information to anyone outside the WIC clinic or WIC Breastfeeding Support group is prohibited. This includes ensuring that the participants' records and materials in your possession, whether paper or computerized, are not able to be viewed by anyone other than authorized WIC staff.

Agreement

I have carefully read the above Confidentiality Agreement and understand the confidential nature of all participants' information and records. I understand that it is my job to share participant information only with staff involved in the participant's case, and I understand that I am prohibited by law from disclosing any such confidential information to unauthorized persons. However, I also understand that there are limited circumstances when the law requires the WIC Program to disclose certain information to government officials, or as properly authorized in writing. If I ever receive a request for participant information that comes from outside of the WIC Program or WIC Breastfeeding Support group, I will immediately forward that request to my supervisor. If I am unsure whether I should disclose participant information, I will ask my supervisor for instructions.

Name (please print)	
Signature	Date
Witness Name (please print)	
Witness Signature	Date

Breastfeeding Peer Counselor Contact Form

Mother's Name:	Baby's Na	ame:
Mother's ID Number:		
Phone number:	Delivery date:	Birth weight:

Date	Contact	Contact	Торіс	Amount of	No Contact	Call Back
	Method			Breastfeeding	Reasons	Date
	Phone	Yes No	Protocol(s):	Exclusive	Canceled Appointment	
	Clinic: Ind			Mostly	Client	
	Clinic: Class			Some	Refused/Declined	
	Mail			Toddler	Left Message On Voice Mail/Answering	
	Clinic:				Machine	
	Group				Left Message w/	
	Hospital				Person	
	Text				Moved Out of State	
					No Answer	
					No Show	
					Phone Busy	
					Phone Disconnected	
					Phone Not Accepting Calls	
					Wrong Phone Number	

Is this child routinely fed something other than breast milk? Yes No Age when feeding started: ______ Type of Food: ______

Breastfeeding Ended Date or Total Breastfeeding Duration: _____ Breastfeeding Ended Reason: _____

Breastfeeding Aids:

Referrals:

Comments:

Policy and Procedure 5.14 has been removed.

Policy and Procedure 5.14A has been removed.

Policy and Procedure 5.14B has been removed.

Policy and Procedure 5.14C has been removed.

Policy and Procedure 5.14D has been removed.

Policy and Procedure 5.14E has been removed.

Policy and Procedure 5.14F has been removed.

MARYLAND DEPARTMENT OF HEALTH WIC PROGRAM POLICY AND PROCEDURE MANUAL

Policy and Procedure Number: 5.15 Effective Date: October 1, 2012 Revised Date: February 5, 2019

SECTION: NUTRITION EDUCATION

SUBJECT: Staff Breastfeeding Support Roles

A. Policy

All Maryland WIC Program staff influence Maryland WIC participants and therefore are responsible for breastfeeding promotion and support within each staff person's role. The State Agency provides staff three levels of breastfeeding training during new employee trainings. (For more information about breastfeeding trainings see Policy and Procedure 5.09.) The local agency continues to enhance and build upon this foundation of breastfeeding knowledge.

After all three levels of new employee training are completed, each Maryland WIC employee shall meet with his/her local agency Breastfeeding Coordinator or her designee to discuss breastfeeding support roles. The goal of this process is to:

- Provide each employee, regardless of his/her WIC role, an opportunity to use the additional breastfeeding knowledge gained during new employee trainings
- Provide growth potential for each employee
- Put into practice the philosophy that each employee in WIC has a role in promoting and supporting breastfeeding
- Create an environment of breastfeeding support that minimizes wait time for participants

B. Procedure

The Local Agency Breastfeeding Coordinator shall be responsible for overseeing this process.

 Within two months after each employee completes Grow and Glow, Part 2, the employee shall meet individually with the Local Agency Breastfeeding Coordinator or her designee (the Breastfeeding Peer Counselor Coordinator or other staff IBCLC) to discuss what breastfeeding support roles each sees the employee taking on. This conversation shall include: a. What areas within breastfeeding promotion/support the employee feels comfortable with.

b. Which areas within breastfeeding the employee is interested in learning more about and taking on roles in the future.

c. Feedback from the Breastfeeding Coordinator/designee shall be provided to the employee about his/her breastfeeding role(s).

- 2. After the meeting has concluded, the Breastfeeding Coordinator shall speak with the Local Agency Coordinator to communicate the outcome of the discussion.
- 3. The Breastfeeding Coordinator or designee shall update the Breastfeeding Support Roles Table in the Nutrition Services Plan. It is recommended that this table be updated throughout the year, after discussion with each employee.

Staff breastfeeding support roles shall be reviewed, and revised if applicable, at least annually, prior to submitting the Nutrition Services Plan (Policy and Procedure Attachment 5.06 A). Staff are encouraged to take on additional breastfeeding support roles after mastering all roles assigned throughout the year.

Attachments:	5.15A Breastfeeding Support Roles
References:	
	Policy Guidance, Breastfeeding Food Package, Issued May 20, 2009. Using Loving Support to Grow and Glow in WIC (Breastfeeding Competency Training).
Revisions:	10/15 Removed notation allowing that during the transition year, staff have until June 2013 for employees to have the breastfeeding support role discussion. Added that staff are encouraged to take on additional breastfeeding support roles after mastering roles assigned. Added Baby Behavior as a suggested topic on Attachment 5.15 A.

02/19 Added Enjoye breast pump on Attachment 5.15A. Added Baby Paced Bottle Feeding as a suggested role on Attachment 5.15A.

Breastfeeding Support Roles

While all staff participate in providing guidance to breastfeeding participants, staff identified for specific breastfeeding support roles will:

- Serve as a resource for the designated areas
- Provide counseling in these designated areas when a colleague is not comfortable doing so

Suggested Support Role Options:

BASIC BREASTFEEDING PROMOTION AND SUPPORT ROLES

- Breastfeeding Promotion
- "Selling" the Exclusive Breastfeeding Food Package
- Persuading Continuation of Exclusive Breastfeeding (Taking no formula)
- Encouragement of Skin-to-Skin
- Support for Nursing in Public
- Referrals

INTERMEDIATE BREASTFEEDING PROMOTION AND SUPPORT ROLES

- Increasing Breastfeeding/Reducing Formula Use
- Breast Pump Instruction:
 - Manual Pump (Harmony)
 - o AC Adapter Pump (Nurture III, Enjoye)
 - Automatic Suction (Pump in Style)
 - Hospital-Grade Electric (Lactina/Elite)
- Positions for Breastfeeding
- Working and Breastfeeding
- Baby Behavior
- Baby Paced Bottle Feeding

ADVANCED BREASTFEEDING SUPPORT ROLES

- Latch
- Fitting Nursing Bras
- Counseling over the Telephone
- Breastfeeding Multiples
- Breastfeeding an Older Baby/Toddler Breastfeeding
- Vitamin D
- Other _____